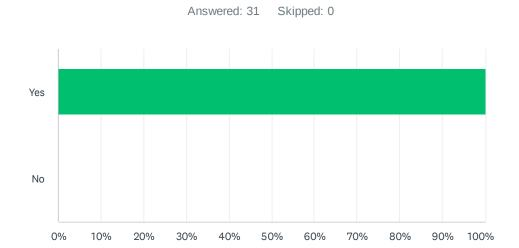
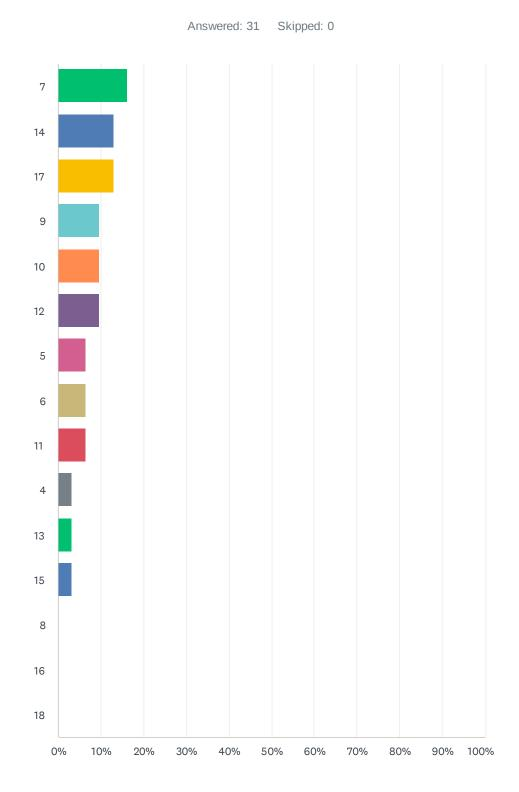
Colorado

Q1 Have your children been exposed to sexually explicit material in schools?



| ANSWER CHOICES | RESPONSES | |
|----------------|-----------|----|
| Yes | 100.00% | 31 |
| No | 0.00% | 0 |
| TOTAL | | 31 |

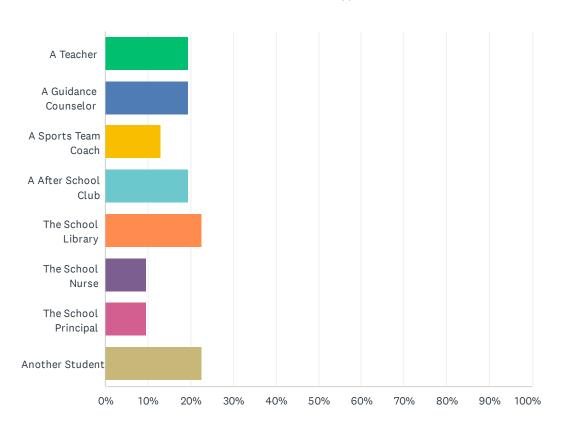
Q2 How old was your child when they were exposed to sexually explicit material?



| ANSWER CHOICES | RESPONSES | |
|----------------|-----------|----|
| 7 | 16.13% | 5 |
| 14 | 12.90% | 4 |
| 17 | 12.90% | 4 |
| 9 | 9.68% | 3 |
| 10 | 9.68% | 3 |
| 12 | 9.68% | 3 |
| 5 | 6.45% | 2 |
| 6 | 6.45% | 2 |
| 11 | 6.45% | 2 |
| 4 | 3.23% | 1 |
| 13 | 3.23% | 1 |
| 15 | 3.23% | 1 |
| 8 | 0.00% | 0 |
| 16 | 0.00% | 0 |
| 18 | 0.00% | 0 |
| TOTAL | | 31 |

Q3 Who exposed the child to the sexually explicit material?

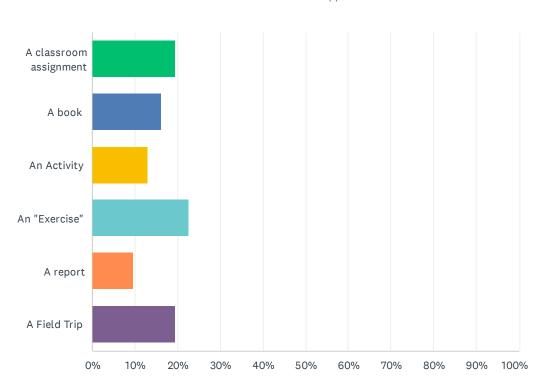
Answered: 31 Skipped: 0



| ANSWER CHOICES | RESPONSES | |
|-----------------------|-----------|---|
| A Teacher | 19.35% | 6 |
| A Guidance Counselor | 19.35% | 6 |
| A Sports Team Coach | 12.90% | 4 |
| A After School Club | 19.35% | 6 |
| The School Library | 22.58% | 7 |
| The School Nurse | 9.68% | 3 |
| The School Principal | 9.68% | 3 |
| Another Student | 22.58% | 7 |
| Total Respondents: 31 | | |

Q4 What Type of Material was it?

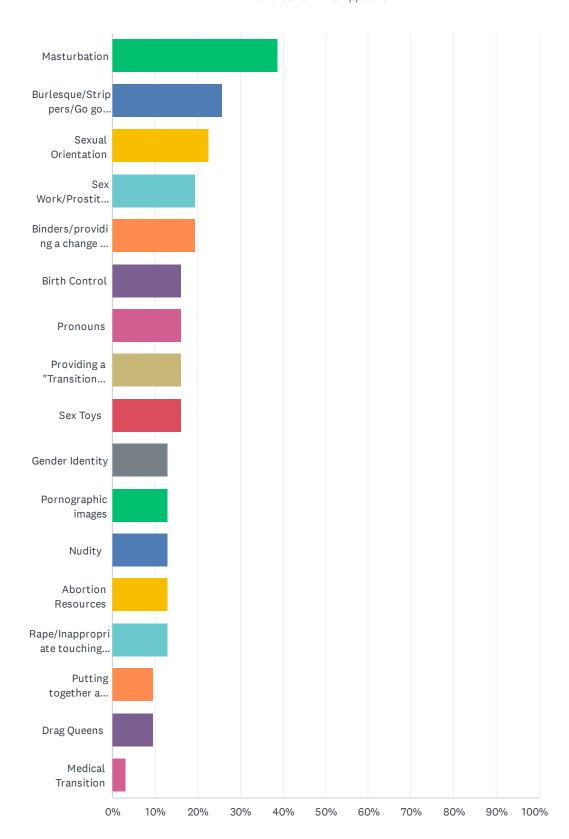




| ANSWER CHOICES | RESPONSES | |
|------------------------|-----------|---|
| A classroom assignment | 19.35% | 6 |
| A book | 16.13% | 5 |
| An Activity | 12.90% | 4 |
| An "Exercise" | 22.58% | 7 |
| A report | 9.68% | 3 |
| A Field Trip | 19.35% | 6 |
| Total Respondents: 31 | | |

Q5 What did the material cover?

Answered: 31 Skipped: 0



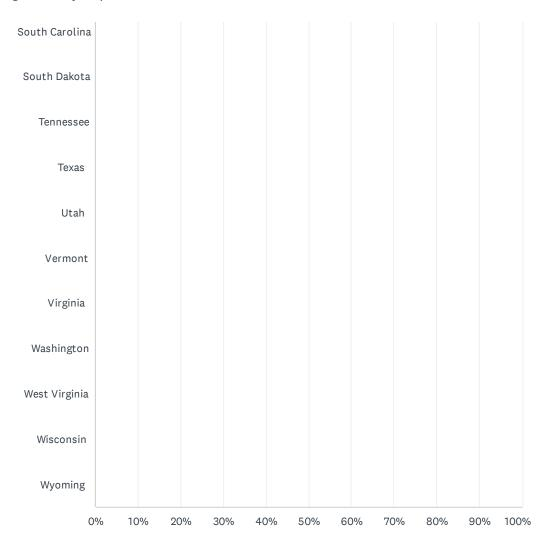
| ANSWER CHOICES | RESPONSES | |
|--|-----------|----|
| Masturbation | 38.71% | 12 |
| Burlesque/Strippers/Go go Dancers | 25.81% | 8 |
| Sexual Orientation | 22.58% | 7 |
| Sex Work/Prostitution | 19.35% | 6 |
| Binders/providing a change of clothing for "gender expression" | 19.35% | 6 |
| Birth Control | 16.13% | 5 |
| Pronouns | 16.13% | 5 |
| Providing a "Transition Closet" | 16.13% | 5 |
| Sex Toys | 16.13% | 5 |
| Gender Identity | 12.90% | 4 |
| Pornographic images | 12.90% | 4 |
| Nudity | 12.90% | 4 |
| Abortion Resources | 12.90% | 4 |
| Rape/Inappropriate touching of your child | 12.90% | 4 |
| Putting together a "Gender Plan" for your child without your knowledge | 9.68% | 3 |
| Drag Queens | 9.68% | 3 |
| Medical Transition | 3.23% | 1 |
| Total Respondents: 31 | | |

Q6 What State did this incident occur?

Answered: 31 Skipped: 0



| маine | | | | |
|----------------|--|--|--|--|
| Maryland | | | | |
| Massachusetts | | | | |
| Michigan | | | | |
| Minnesota | | | | |
| Mississippi | | | | |
| Missouri | | | | |
| Montana | | | | |
| Nebraska | | | | |
| Nevada | | | | |
| New Hampshire | | | | |
| New Jersey | | | | |
| New Mexico | | | | |
| New York | | | | |
| North Carolina | | | | |
| North Dakota | | | | |
| Ohio | | | | |
| Oklahoma | | | | |
| Oregon | | | | |
| Pennsylvania | | | | |
| Rhode Island | | | | |



| ANSWER CHOICES | RESPONSES | |
|----------------|-----------|----|
| Colorado | 100.00% | 31 |
| Alabama | 0.00% | 0 |
| Alaska | 0.00% | 0 |
| Arizona | 0.00% | 0 |
| Arkansas | 0.00% | 0 |
| California | 0.00% | 0 |
| Connecticut | 0.00% | 0 |
| Delaware | 0.00% | 0 |
| Florida | 0.00% | 0 |
| Georgia | 0.00% | 0 |
| Hawaii | 0.00% | 0 |
| Idaho | 0.00% | 0 |
| Illinois | 0.00% | 0 |
| Indiana | 0.00% | 0 |
| Iowa | 0.00% | 0 |
| Kansas | 0.00% | 0 |
| Kentucky | 0.00% | 0 |
| Louisiana | 0.00% | 0 |
| Maine | 0.00% | 0 |
| Maryland | 0.00% | 0 |
| Massachusetts | 0.00% | 0 |
| Michigan | 0.00% | 0 |
| Minnesota | 0.00% | 0 |
| Mississippi | 0.00% | 0 |
| Missouri | 0.00% | 0 |
| Montana | 0.00% | 0 |
| Nebraska | 0.00% | 0 |
| Nevada | 0.00% | 0 |
| New Hampshire | 0.00% | 0 |
| New Jersey | 0.00% | 0 |
| New Mexico | 0.00% | 0 |
| New York | 0.00% | 0 |

| North Carolina North Dakota | 0.00% | 0 |
|--------------------------------|-------|----|
| Ohio | 0.00% | 0 |
| Oklahoma | 0.00% | 0 |
| Oregon | 0.00% | 0 |
| Pennsylvania | 0.00% | 0 |
| Rhode Island | 0.00% | 0 |
| South Carolina | 0.00% | 0 |
| South Dakota | 0.00% | 0 |
| Tennessee | 0.00% | 0 |
| Texas | 0.00% | 0 |
| Utah | 0.00% | 0 |
| Vermont | 0.00% | 0 |
| Virginia | 0.00% | 0 |
| Washington | 0.00% | 0 |
| West Virginia | 0.00% | 0 |
| Wisconsin | 0.00% | 0 |
| Wyoming | 0.00% | 0 |
| TOTAL | | 31 |

Q7 What Zip code did the incident occur in?

Answered: 30 Skipped: 1

| # | RESPONSES | DATE |
|----|-----------|--------------------|
| 1 | 80820 | 7/4/2022 6:05 PM |
| 2 | 80246 | 7/4/2022 5:50 PM |
| 3 | 80742 | 7/4/2022 4:43 PM |
| 4 | 80249 | 7/3/2022 7:47 PM |
| 5 | 80840 | 7/2/2022 10:04 PM |
| 6 | 81073 | 7/2/2022 6:47 PM |
| 7 | 80904 | 7/2/2022 2:16 PM |
| 8 | 80861 | 7/2/2022 1:07 PM |
| 9 | 80543 | 7/2/2022 12:24 PM |
| 10 | 80816 | 7/2/2022 9:48 AM |
| 11 | 80510 | 7/1/2022 7:42 PM |
| 12 | 81067 | 7/1/2022 6:49 PM |
| 13 | 80929 | 7/1/2022 2:44 PM |
| 14 | 80446 | 7/1/2022 1:23 PM |
| 15 | 80542 | 6/30/2022 5:17 PM |
| 16 | 80512 | 6/30/2022 3:43 PM |
| 17 | 80545 | 6/30/2022 12:46 PM |
| 18 | 81050 | 6/30/2022 12:20 PM |
| 19 | 80466 | 6/30/2022 9:30 AM |
| 20 | 80804 | 6/29/2022 8:43 PM |
| 21 | 81101 | 6/29/2022 5:51 PM |
| 22 | 80012 | 6/29/2022 9:55 AM |
| 23 | 80260 | 6/28/2022 11:00 PM |
| 24 | 80611 | 6/28/2022 3:45 PM |
| 25 | 80916 | 6/27/2022 10:40 AM |
| 26 | 81143 | 6/26/2022 5:03 PM |
| 27 | 80401 | 6/26/2022 4:50 PM |
| 28 | 81008 | 6/26/2022 3:59 PM |
| 29 | 81621 | 6/26/2022 11:07 AM |
| 30 | 80127 | 6/21/2022 8:55 AM |

Q8 What School/ School district did this occur in?

Answered: 30 Skipped: 1

| # | RESPONSES | DATE |
|----|---|--------------------|
| 1 | Center School District 26-JT | 7/4/2022 6:05 PM |
| 2 | Clear Creek School District RE-1 | 7/4/2022 5:50 PM |
| 3 | Aspen School District 1 | 7/4/2022 4:43 PM |
| 4 | Delta County School District 50J | 7/3/2022 7:47 PM |
| 5 | Englewood School District 1 | 7/2/2022 10:04 PM |
| 6 | Roaring Fork School District RE-1 | 7/2/2022 6:47 PM |
| 7 | Littleton Public Schools | 7/2/2022 2:16 PM |
| 8 | Cotopaxi School District RE-3 | 7/2/2022 1:07 PM |
| 9 | North Park School District R-1 | 7/2/2022 12:24 PM |
| 10 | Telluride School District R-1 | 7/2/2022 9:48 AM |
| 11 | Rangely School District RE-4 | 7/1/2022 7:42 PM |
| 12 | Aurora Public Schools | 7/1/2022 6:49 PM |
| 13 | Huerfano School District RE-1 | 7/1/2022 2:44 PM |
| 14 | Englewood School District 1 | 7/1/2022 1:23 PM |
| 15 | Colorado Springs School District 11 | 6/30/2022 5:17 PM |
| 16 | Haxtun School District RE-2J | 6/30/2022 3:43 PM |
| 17 | Crowley County School District RE-1-J | 6/30/2022 12:46 PM |
| 18 | Yuma School District 1 | 6/30/2022 12:20 PM |
| 19 | La Veta School District RE-2 | 6/30/2022 9:30 AM |
| 20 | Deer Trail School District 26J | 6/29/2022 8:43 PM |
| 21 | Plateau Valley School District 50 | 6/29/2022 5:51 PM |
| 22 | Cherry Creek School District | 6/29/2022 9:55 AM |
| 23 | Cheyenne County School District RE-5 | 6/28/2022 11:00 PM |
| 24 | Peyton School District 23-JT | 6/28/2022 3:45 PM |
| 25 | De Beque School District 49-JT | 6/27/2022 10:40 AM |
| 26 | Campo School District RE-6 | 6/26/2022 5:03 PM |
| 27 | Cherry Creek School District | 6/26/2022 4:50 PM |
| 28 | Roaring Fork School District RE-1 | 6/26/2022 3:59 PM |
| 29 | Cripple Creek-Victor School District RE-1 | 6/26/2022 11:07 AM |
| 30 | jeffco public | 6/21/2022 8:55 AM |