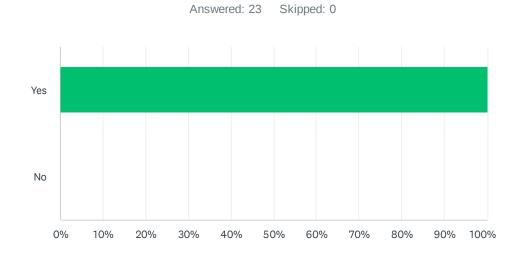
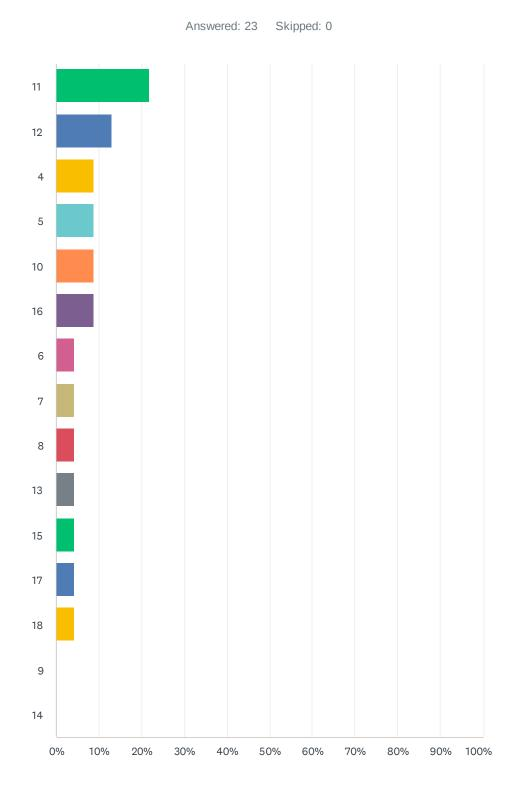
Illinois

# Q1 Have your children been exposed to sexually explicit material in schools?



ANSWER CHOICES	RESPONSES	
Yes	100.00%	23
No	0.00%	0
TOTAL		23

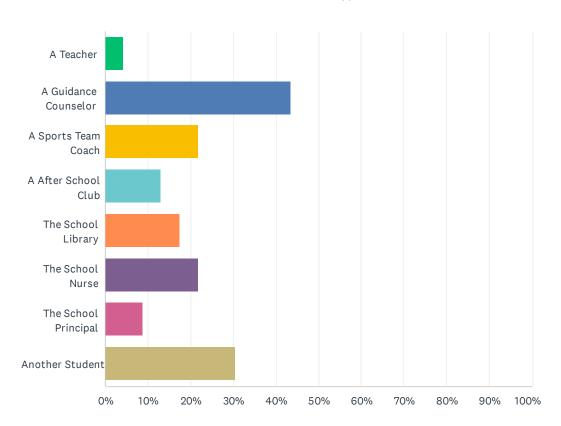
# Q2 How old was your child when they were exposed to sexually explicit material?



ANSWER CHOICES	RESPONSES	
11	21.74%	5
12	13.04%	3
4	8.70%	2
5	8.70%	2
10	8.70%	2
16	8.70%	2
6	4.35%	1
7	4.35%	1
8	4.35%	1
13	4.35%	1
15	4.35%	1
17	4.35%	1
18	4.35%	1
9	0.00%	0
14	0.00%	0
TOTAL		23

#### Q3 Who exposed the child to the sexually explicit material?

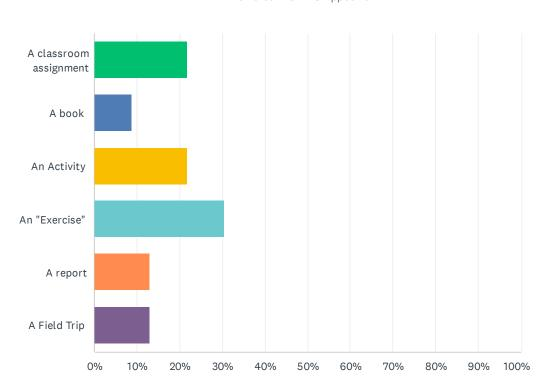
Answered: 23 Skipped: 0



ANSWER CHOICES	RESPONSES	
A Teacher	4.35%	1
A Guidance Counselor	43.48%	10
A Sports Team Coach	21.74%	5
A After School Club	13.04%	3
The School Library	17.39%	4
The School Nurse	21.74%	5
The School Principal	8.70%	2
Another Student	30.43%	7
Total Respondents: 23		

### Q4 What Type of Material was it?

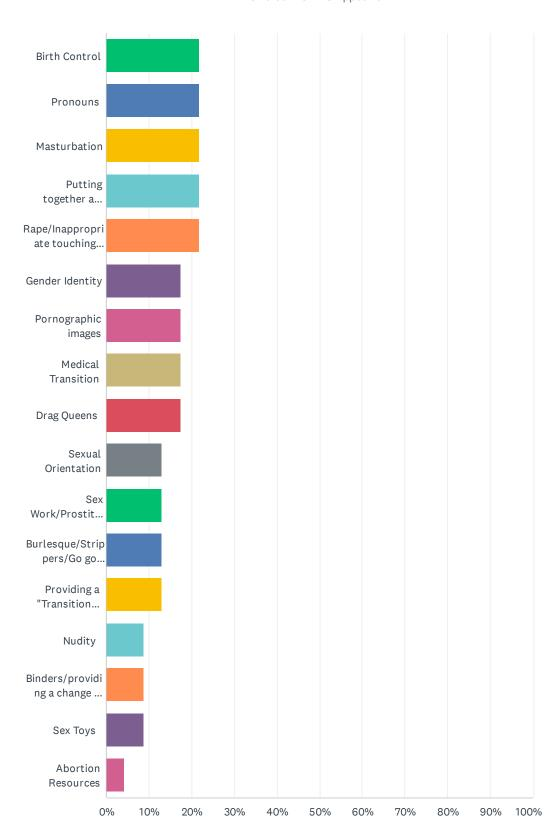
Answered: 23 Skipped: 0



ANSWER CHOICES	RESPONSES	
A classroom assignment	21.74%	5
A book	8.70%	2
An Activity	21.74%	5
An "Exercise"	30.43%	7
A report	13.04%	3
A Field Trip	13.04%	3
Total Respondents: 23		

#### Q5 What did the material cover?

Answered: 23 Skipped: 0



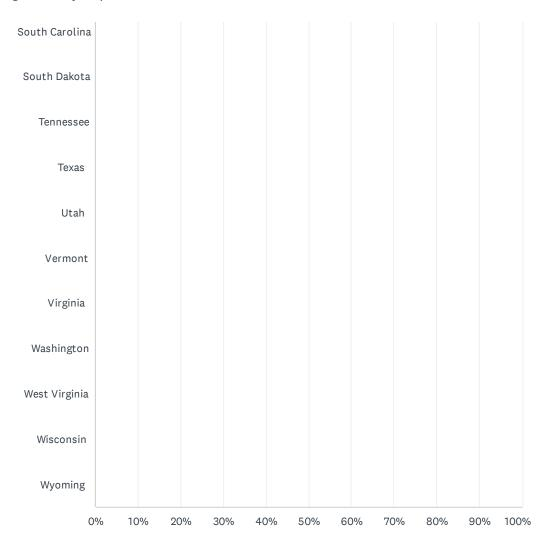
ANSWER CHOICES	RESPONSES	
Birth Control	21.74%	5
Pronouns	21.74%	5
Masturbation	21.74%	5
Putting together a "Gender Plan" for your child without your knowledge	21.74%	5
Rape/Inappropriate touching of your child	21.74%	5
Gender Identity	17.39%	4
Pornographic images	17.39%	4
Medical Transition	17.39%	4
Drag Queens	17.39%	4
Sexual Orientation	13.04%	3
Sex Work/Prostitution	13.04%	3
Burlesque/Strippers/Go go Dancers	13.04%	3
Providing a "Transition Closet"	13.04%	3
Nudity	8.70%	2
Binders/providing a change of clothing for "gender expression"	8.70%	2
Sex Toys	8.70%	2
Abortion Resources	4.35%	1
Total Respondents: 23		

#### Q6 What State did this incident occur?

Answered: 23 Skipped: 0



маine				
Maryland				
Massachusetts				
Michigan				
Minnesota				
Mississippi				
Missouri				
Montana				
Nebraska				
Nevada				
New Hampshire				
New Jersey				
New Mexico				
New York				
North Carolina				
North Dakota				
Ohio				
Oklahoma				
Oregon				
Pennsylvania				
Rhode Island				



Illinois   100.00%   23     Alabama   0.00%   0.0     Alaska   0.00%   0.0     Arixona   0.00%   0.0     Arixonasa   0.00%   0.0     Colorado   0.00%   0.0     Colorado   0.00%   0.0     Connecticut   0.00%   0.0     Conedia   0.00%   0.0     Florida   0.00%   0.0     Georgia   0.00%   0.0     Hawaii   0.00%   0.0     Idaho   0.00%   0.0     Idaho   0.00%   0.0     Iday   0.00%   0.0     Kansas   0.00%   0.0     Kentucky   0.00%   0.0     Kentucky   0.00%   0.0     Kansaschusetts   0.00%   0.0     Maine   0.00%   0.0     Mississippi   0.00%   0.0     Mississippi   0.00%   0.0     Mississippi   0.00%   0.0	ANSWER CHOICES	RESPONSES	
Alaska   0.00%   0     Arizona   0.00%   0     Arkansas   0.00%   0     Colorado   0.00%   0     Connecticut   0.00%   0     Delaware   0.00%   0     Florida   0.00%   0     Georgia   0.00%   0     Hawali   0.00%   0     Idaho   0.00%   0     Indiana   0.00%   0     Iowa   0.00%   0     Kansas   0.00%   0     Kentucky   0.00%   0     Louisiana   0.00%   0     Maine   0.00%   0     Maine   0.00%   0     Mainesota   0.00%   0     Michigan   0.00%   0     Mississippi   0.00%   0     Missouri   0.00%   0     Missouri   0.00%   0     Mortana   0.00%   0     Nevada   0.00%	Illinois	100.00%	23
Arkansas 0.00% 0.0	Alabama	0.00%	0
Arkansas 0.00% 0.0	Alaska	0.00%	0
California   0.00%   0     Colorado   0.00%   0     Connecticut   0.00%   0     Delaware   0.00%   0     Florida   0.00%   0     Georgia   0.00%   0     Hawaii   0.00%   0     Indiana   0.00%   0     Iowa   0.00%   0     Kansas   0.00%   0     Kentucky   0.00%   0     Louisiana   0.00%   0     Maine   0.00%   0     Massachusetts   0.00%   0     Michigan   0.00%   0     Mississippi   0.00%   0     Missouri   0.00%   0     Missouri   0.00%   0     Montana   0.00%   0     Nevada   0.00%   0     Nevada   0.00%   0     New Hampshire   0.00%   0     New Jersey   0.00%   0	Arizona	0.00%	0
Colorado   0.00%   0     Connecticut   0.00%   0     Delaware   0.00%   0     Florida   0.00%   0     Georgia   0.00%   0     Hawaii   0.00%   0     Idaho   0.00%   0     Indiana   0.00%   0     Kensas   0.00%   0     Kentucky   0.00%   0     Maine   0.00%   0     Maine   0.00%   0     Maryland   0.00%   0     Missachusetts   0.00%   0     Missachusetts   0.00%   0     Minnesota   0.00%   0     Missasippi   0.00%   0     Montana   0.00%   0     Mortana   0.00%   0     Nevaka   0.00%   0     Nevaka   0.00%   0     New Hampshire   0.00%   0     New Mexico   0.00%   0	Arkansas	0.00%	0
Connecticut   0.00%   0     Delaware   0.00%   0     Florida   0.00%   0     Georgia   0.00%   0     Hawaii   0.00%   0     Idaho   0.00%   0     Indiana   0.00%   0     Kansas   0.00%   0     Kentucky   0.00%   0     Maine   0.00%   0     Maine   0.00%   0     Maryland   0.00%   0     Massachusetts   0.00%   0     Michigan   0.00%   0     Minnesota   0.00%   0     Mississippi   0.00%   0     Montana   0.00%   0     Nebraska   0.00%   0     New Hampshire   0.00%   0     New Hampshire   0.00%   0     New Mexico   0.00%   0	California	0.00%	0
Delaware   0.00%   0     Florida   0.00%   0     Georgia   0.00%   0     Hawaii   0.00%   0     Idaho   0.00%   0     Indiana   0.00%   0     Iowa   0.00%   0     Kansas   0.00%   0     Kentucky   0.00%   0     Louisiana   0.00%   0     Maine   0.00%   0     Massachusetts   0.00%   0     Michigan   0.00%   0     Minnesota   0.00%   0     Mississippi   0.00%   0     Montana   0.00%   0     Nebraska   0.00%   0     New Hampshire   0.00%   0     New Jersey   0.00%   0     New Mexico   0.00%   0	Colorado	0.00%	0
Florida   0.00%   0     Georgia   0.00%   0     Hawaii   0.00%   0     Idaho   0.00%   0     Indiana   0.00%   0     Iowa   0.00%   0     Kansas   0.00%   0     Kentucky   0.00%   0     Louislana   0.00%   0     Maine   0.00%   0     Massachusetts   0.00%   0     Michigan   0.00%   0     Minnesota   0.00%   0     Mississippi   0.00%   0     Montana   0.00%   0     Nebraska   0.00%   0     Nevada   0.00%   0     New Hampshire   0.00%   0     New Jersey   0.00%   0     New Mexico   0.00%   0	Connecticut	0.00%	0
Georgia   0.00%   0     Hawaii   0.00%   0     Idaho   0.00%   0     Indiana   0.00%   0     Iowa   0.00%   0     Kansas   0.00%   0     Kentucky   0.00%   0     Louisiana   0.00%   0     Maine   0.00%   0     Maryland   0.00%   0     Michigan   0.00%   0     Minnesota   0.00%   0     Mississippi   0.00%   0     Montana   0.00%   0     Montana   0.00%   0     Nevada   0.00%   0     New Hampshire   0.00%   0     New Jersey   0.00%   0     New Mexico   0.00%   0	Delaware	0.00%	0
Hawaii   0.00%   0     Idaho   0.00%   0     Indiana   0.00%   0     Iowa   0.00%   0     Kansas   0.00%   0     Kentucky   0.00%   0     Louisiana   0.00%   0     Maine   0.00%   0     Maryland   0.00%   0     Michigan   0.00%   0     Michigan   0.00%   0     Mirnesota   0.00%   0     Missauri   0.00%   0     Montana   0.00%   0     Nebraska   0.00%   0     Nevada   0.00%   0     New Hampshire   0.00%   0     New Jersey   0.00%   0     New Mexico   0.00%   0	Florida	0.00%	0
Idaho 0.00% 0   Indiana 0.00% 0   Iowa 0.00% 0   Kansas 0.00% 0   Kentucky 0.00% 0   Louisiana 0.00% 0   Maine 0.00% 0   Maryland 0.00% 0   Massachusetts 0.00% 0   Michigan 0.00% 0   Mississippi 0.00% 0   Missouri 0.00% 0   Montana 0.00% 0   Nebraska 0.00% 0   Nevada 0.00% 0   New Hampshire 0.00% 0   New Jersey 0.00% 0   New Mexico 0.00% 0	Georgia	0.00%	0
Indiana 0.00% 0   Iowa 0.00% 0   Kansas 0.00% 0   Kentucky 0.00% 0   Louisiana 0.00% 0   Maine 0.00% 0   Maryland 0.00% 0   Michigan 0.00% 0   Minnesota 0.00% 0   Mississippi 0.00% 0   Montana 0.00% 0   Nevada 0.00% 0   New Hampshire 0.00% 0   New Jersey 0.00% 0   New Mexico 0.00% 0	Hawaii	0.00%	0
Iowa   0.00%   0     Kansas   0.00%   0     Kentucky   0.00%   0     Louisiana   0.00%   0     Maine   0.00%   0     Maryland   0.00%   0     Massachusetts   0.00%   0     Michigan   0.00%   0     Minnesota   0.00%   0     Mississippi   0.00%   0     Montana   0.00%   0     Nebraska   0.00%   0     Nevada   0.00%   0     New Hampshire   0.00%   0     New Jersey   0.00%   0     New Mexico   0.00%   0	Idaho	0.00%	0
Kansas   0.00%   0     Kentucky   0.00%   0     Louisiana   0.00%   0     Maine   0.00%   0     Maryland   0.00%   0     Massachusetts   0.00%   0     Michigan   0.00%   0     Minnesota   0.00%   0     Mississippi   0.00%   0     Montana   0.00%   0     Nebraska   0.00%   0     Nevada   0.00%   0     New Hampshire   0.00%   0     New Jersey   0.00%   0     New Mexico   0.00%   0	Indiana	0.00%	0
Kentucky   0.00%   0     Louisiana   0.00%   0     Maine   0.00%   0     Maryland   0.00%   0     Massachusetts   0.00%   0     Michigan   0.00%   0     Minnesota   0.00%   0     Mississippi   0.00%   0     Montana   0.00%   0     Nebraska   0.00%   0     Nevada   0.00%   0     New Hampshire   0.00%   0     New Jersey   0.00%   0     New Mexico   0.00%   0	Iowa	0.00%	0
Louisiana 0.00% 0   Maine 0.00% 0   Maryland 0.00% 0   Massachusetts 0.00% 0   Michigan 0.00% 0   Minnesota 0.00% 0   Mississippi 0.00% 0   Missouri 0.00% 0   Montana 0.00% 0   Nebraska 0.00% 0   New Hampshire 0.00% 0   New Jersey 0.00% 0   New Mexico 0.00% 0	Kansas	0.00%	0
Maine   0.00%   0     Maryland   0.00%   0     Massachusetts   0.00%   0     Michigan   0.00%   0     Minnesota   0.00%   0     Mississippi   0.00%   0     Montana   0.00%   0     Nebraska   0.00%   0     Nevada   0.00%   0     New Hampshire   0.00%   0     New Jersey   0.00%   0     New Mexico   0.00%   0	Kentucky	0.00%	0
Maryland   0.00%   0     Massachusetts   0.00%   0     Michigan   0.00%   0     Minnesota   0.00%   0     Mississippi   0.00%   0     Montana   0.00%   0     Nebraska   0.00%   0     Nevada   0.00%   0     New Hampshire   0.00%   0     New Jersey   0.00%   0     New Mexico   0.00%   0	Louisiana	0.00%	0
Massachusetts   0.00%   0     Michigan   0.00%   0     Minnesota   0.00%   0     Mississippi   0.00%   0     Montana   0.00%   0     Nebraska   0.00%   0     Nevada   0.00%   0     New Hampshire   0.00%   0     New Jersey   0.00%   0     New Mexico   0.00%   0	Maine	0.00%	0
Michigan 0.00% 0   Minnesota 0.00% 0   Mississippi 0.00% 0   Montana 0.00% 0   Nebraska 0.00% 0   Nevada 0.00% 0   New Hampshire 0.00% 0   New Jersey 0.00% 0   New Mexico 0.00% 0	Maryland	0.00%	0
Minnesota 0.00% 0   Mississippi 0.00% 0   Missouri 0.00% 0   Montana 0.00% 0   Nebraska 0.00% 0   Nevada 0.00% 0   New Hampshire 0.00% 0   New Jersey 0.00% 0   New Mexico 0.00% 0	Massachusetts	0.00%	0
Mississippi 0.00% 0   Missouri 0.00% 0   Montana 0.00% 0   Nebraska 0.00% 0   New Ada 0.00% 0   New Hampshire 0.00% 0   New Jersey 0.00% 0   New Mexico 0.00% 0	Michigan	0.00%	0
Missouri 0.00% 0   Montana 0.00% 0   Nebraska 0.00% 0   Nevada 0.00% 0   New Hampshire 0.00% 0   New Jersey 0.00% 0   New Mexico 0.00% 0	Minnesota	0.00%	0
Montana 0.00% 0   Nebraska 0.00% 0   Nevada 0.00% 0   New Hampshire 0.00% 0   New Jersey 0.00% 0   New Mexico 0.00% 0	Mississippi	0.00%	0
Nebraska 0.00% 0   Nevada 0.00% 0   New Hampshire 0.00% 0   New Jersey 0.00% 0   New Mexico 0.00% 0	Missouri	0.00%	0
Nevada 0.00% 0   New Hampshire 0.00% 0   New Jersey 0.00% 0   New Mexico 0.00% 0	Montana	0.00%	0
New Hampshire   0.00%   0     New Jersey   0.00%   0     New Mexico   0.00%   0	Nebraska	0.00%	0
New Jersey   0.00%   0     New Mexico   0.00%   0	Nevada	0.00%	0
New Mexico 0.00% 0	New Hampshire	0.00%	0
THEW MICKING	New Jersey	0.00%	0
New York   0.00%   0	New Mexico	0.00%	0
	New York	0.00%	0

North Carolina North Dakota	0.00% 	0
Ohio	0.00%	0
Oklahoma	0.00%	0
Oregon	0.00%	0
Pennsylvania	0.00%	0
Rhode Island	0.00%	0
South Carolina	0.00%	0
South Dakota	0.00%	0
Tennessee	0.00%	0
Texas	0.00%	0
Utah	0.00%	0
Vermont	0.00%	0
Virginia	0.00%	0
Washington	0.00%	0
West Virginia	0.00%	0
Wisconsin	0.00%	0
Wyoming	0.00%	0
TOTAL		23

## Q7 What Zip code did the incident occur in?

Answered: 23 Skipped: 0

#	RESPONSES	DATE
1	61459	7/4/2022 4:48 PM
2	60487	7/4/2022 4:06 PM
3	62080	7/4/2022 9:47 AM
4	60805	7/3/2022 1:19 PM
5	61546	7/2/2022 5:11 PM
6	60436	6/30/2022 10:21 AM
7	62353	6/29/2022 7:15 PM
8	60175	6/29/2022 5:11 PM
9	61875	6/28/2022 2:31 PM
10	62824	6/28/2022 12:55 PM
11	61279	6/27/2022 7:39 PM
12	60099	6/27/2022 5:09 PM
13	62958	6/27/2022 4:34 PM
14	62520	6/27/2022 3:32 PM
15	62523	6/27/2022 1:40 PM
16	62234	6/26/2022 10:37 PM
17	60476	6/26/2022 7:54 PM
18	61413	6/26/2022 2:27 PM
19	62880	6/25/2022 3:45 AM
20	62233	6/24/2022 11:00 AM
21	31271	6/23/2022 9:40 PM
22	22112	6/23/2022 9:34 PM
23	60608	6/21/2022 1:24 PM

### Q8 What School/ School district did this occur in?

Answered: 23 Skipped: 0

#	RESPONSES	DATE
1	bradley-bourbonnais community high school district 307	7/4/2022 4:48 PM
2	Momence Community Unit School District 1	7/4/2022 4:06 PM
3	West Prairie Community Unit School District 103	7/4/2022 9:47 AM
4	Antioch Community Consolidated School District 34	7/3/2022 1:19 PM
5	Carbondale Elementary School District 95	7/2/2022 5:11 PM
6	Arcola Community Unit School District 306	6/30/2022 10:21 AM
7	Clinton Community Unit School District 15	6/29/2022 7:15 PM
8	Milford Township High School District 233	6/29/2022 5:11 PM
9	Schiller Park School District 81	6/28/2022 2:31 PM
10	Riverton Community Unit School District 14	6/28/2022 12:55 PM
11	Whiteside School District 115	6/27/2022 7:39 PM
12	Elverado Community Unit School District 196	6/27/2022 5:09 PM
13	Pinckneyville School District 50	6/27/2022 4:34 PM
14	Peru Elementary School District 124	6/27/2022 3:32 PM
15	Washington School District 52	6/27/2022 1:40 PM
16	Bement Community Unit School District 5	6/26/2022 10:37 PM
17	St. Anne Community High School District 302	6/26/2022 7:54 PM
18	river forest school district 90	6/26/2022 2:27 PM
19	Ewing Northern Community Consolidated District 115	6/25/2022 3:45 AM
20	Allendale Community Consolidated School District 17	6/24/2022 11:00 AM
21	see youtu.be/aV4zqixpx4A	6/23/2022 9:40 PM
22	ligma	6/23/2022 9:34 PM
23	Chicago Public Schools	6/21/2022 1:24 PM