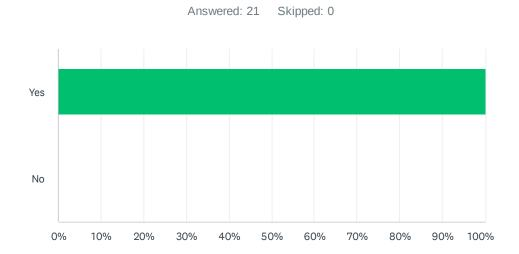
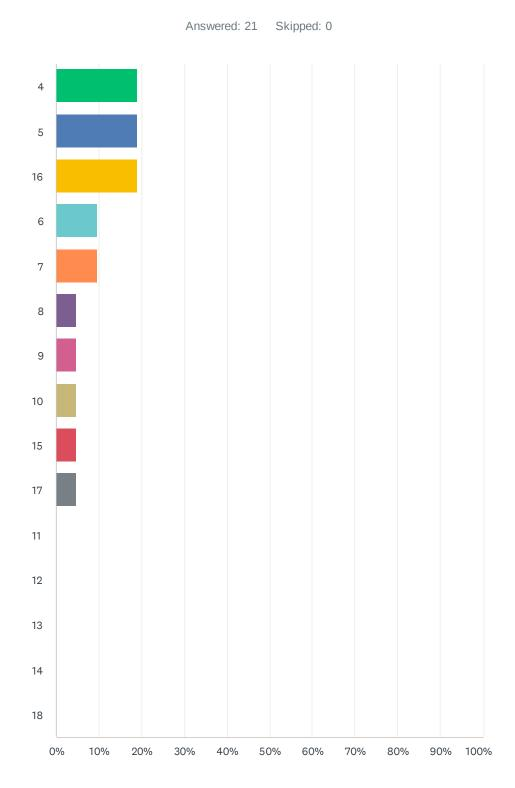
### Nebraska

# Q1 Have your children been exposed to sexually explicit material in schools?



| ANSWER CHOICES | RESPONSES |    |
|----------------|-----------|----|
| Yes            | 100.00%   | 21 |
| No             | 0.00%     | 0  |
| TOTAL          |           | 21 |

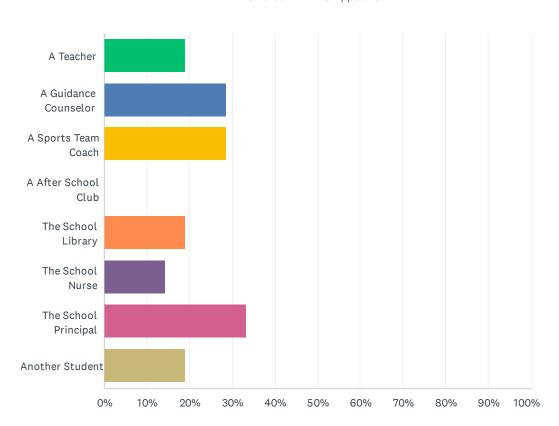
# Q2 How old was your child when they were exposed to sexually explicit material?



| ANSWER CHOICES | RESPONSES |    |
|----------------|-----------|----|
| 4              | 19.05%    | 4  |
| 5              | 19.05%    | 4  |
| 16             | 19.05%    | 4  |
| 6              | 9.52%     | 2  |
| 7              | 9.52%     | 2  |
| 8              | 4.76%     | 1  |
| 9              | 4.76%     | 1  |
| 10             | 4.76%     | 1  |
| 15             | 4.76%     | 1  |
| 17             | 4.76%     | 1  |
| 11             | 0.00%     | 0  |
| 12             | 0.00%     | 0  |
| 13             | 0.00%     | 0  |
| 14             | 0.00%     | 0  |
| 18             | 0.00%     | 0  |
| TOTAL          |           | 21 |

### Q3 Who exposed the child to the sexually explicit material?

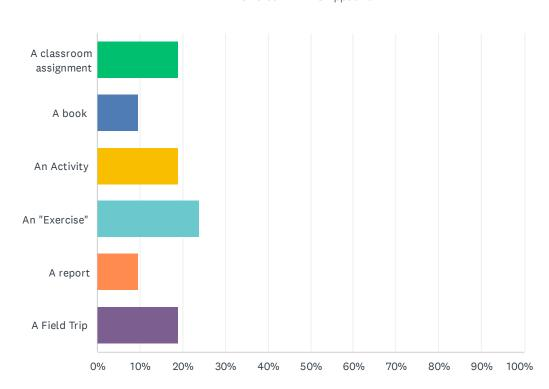
Answered: 21 Skipped: 0



| ANSWER CHOICES        | RESPONSES |   |
|-----------------------|-----------|---|
| A Teacher             | 19.05%    | 4 |
| A Guidance Counselor  | 28.57%    | 6 |
| A Sports Team Coach   | 28.57%    | 6 |
| A After School Club   | 0.00%     | 0 |
| The School Library    | 19.05%    | 4 |
| The School Nurse      | 14.29%    | 3 |
| The School Principal  | 33.33%    | 7 |
| Another Student       | 19.05%    | 4 |
| Total Respondents: 21 |           |   |

# Q4 What Type of Material was it?

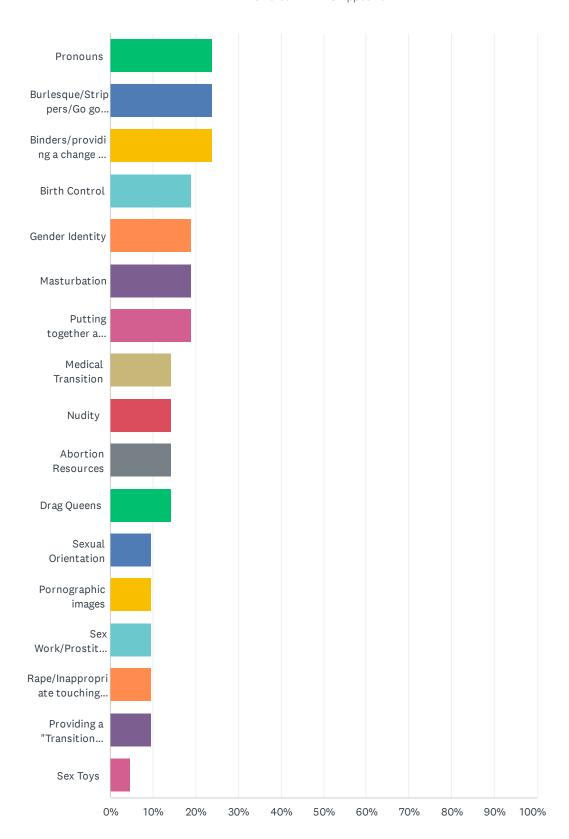
Answered: 21 Skipped: 0



| ANSWER CHOICES         | RESPONSES |   |
|------------------------|-----------|---|
| A classroom assignment | 19.05%    | 4 |
| A book                 | 9.52%     | 2 |
| An Activity            | 19.05%    | 4 |
| An "Exercise"          | 23.81%    | 5 |
| A report               | 9.52%     | 2 |
| A Field Trip           | 19.05%    | 4 |
| Total Respondents: 21  |           |   |

#### Q5 What did the material cover?

Answered: 21 Skipped: 0



#### SurveyMonkey

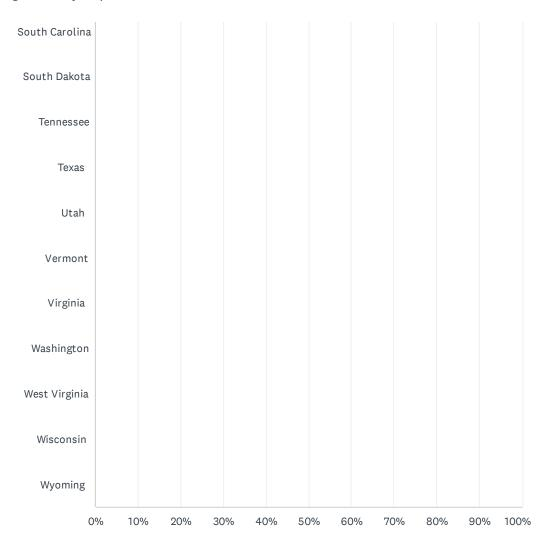
| ANSWER CHOICES   | RESPONSES |   |
|--|-----------|---|
| Pronouns   | 23.81%    | 5 |
| Burlesque/Strippers/Go go Dancers                                      | 23.81%    | 5 |
| Binders/providing a change of clothing for "gender expression"         | 23.81%    | 5 |
| Birth Control  | 19.05%    | 4 |
| Gender Identity  | 19.05%    | 4 |
| Masturbation   | 19.05%    | 4 |
| Putting together a "Gender Plan" for your child without your knowledge | 19.05%    | 4 |
| Medical Transition   | 14.29%    | 3 |
| Nudity   | 14.29%    | 3 |
| Abortion Resources   | 14.29%    | 3 |
| Drag Queens  | 14.29%    | 3 |
| Sexual Orientation   | 9.52%     | 2 |
| Pornographic images  | 9.52%     | 2 |
| Sex Work/Prostitution  | 9.52%     | 2 |
| Rape/Inappropriate touching of your child                              | 9.52%     | 2 |
| Providing a "Transition Closet"  | 9.52%     | 2 |
| Sex Toys   | 4.76%     | 1 |
| Total Respondents: 21  |           |   |

### Q6 What State did this incident occur?

Answered: 21 Skipped: 0



| Louisiana                    |  |  |  |  |
|------------------------------|--|--|--|--|
| Maine                        |  |  |  |  |
| Maryland                     |  |  |  |  |
| Massachusetts                |  |  |  |  |
| Michigan                     |  |  |  |  |
| Minnesota                    |  |  |  |  |
| Mississippi                  |  |  |  |  |
| Missouri                     |  |  |  |  |
| Montana                      |  |  |  |  |
| Nevada                       |  |  |  |  |
| New Hampshire                |  |  |  |  |
| New Jersey                   |  |  |  |  |
| New Mexico                   |  |  |  |  |
| New York                     |  |  |  |  |
| North Carolina  North Dakota |  |  |  |  |
| Ohio                         |  |  |  |  |
| Oklahoma                     |  |  |  |  |
| Oregon                       |  |  |  |  |
| Pennsylvania                 |  |  |  |  |
| Rhode Island                 |  |  |  |  |
|                              |  |  |  |  |



| ANSWER CHOICES | RESPONSES |    |
|----------------|-----------|----|
| Nebraska       | 100.00%   | 21 |
| Alabama        | 0.00%     | 0  |
| Alaska         | 0.00%     | 0  |
| Arizona        | 0.00%     | 0  |
| Arkansas       | 0.00%     | 0  |
| California     | 0.00%     | 0  |
| Colorado       | 0.00%     | 0  |
| Connecticut    | 0.00%     | 0  |
| Delaware       | 0.00%     | 0  |
| Florida        | 0.00%     | 0  |
| Georgia        | 0.00%     | 0  |
| Hawaii         | 0.00%     | 0  |
| Idaho          | 0.00%     | 0  |
| Illinois       | 0.00%     | 0  |
| Indiana        | 0.00%     | 0  |
| Iowa           | 0.00%     | 0  |
| Kansas         | 0.00%     | 0  |
| Kentucky       | 0.00%     | 0  |
| Louisiana      | 0.00%     | 0  |
| Maine          | 0.00%     | 0  |
| Maryland       | 0.00%     | 0  |
| Massachusetts  | 0.00%     | 0  |
| Michigan       | 0.00%     | 0  |
| Minnesota      | 0.00%     | 0  |
| Mississippi    | 0.00%     | 0  |
| Missouri       | 0.00%     | 0  |
| Montana        | 0.00%     | 0  |
| Nevada         | 0.00%     | 0  |
| New Hampshire  | 0.00%     | 0  |
| New Jersey     | 0.00%     | 0  |
| New Mexico     | 0.00%     | 0  |
| New York       | 0.00%     | 0  |

| North Carolina<br>North Dakota | 0.00% | 0  |
|--------------------------------|-------|----|
| Ohio                           | 0.00% | 0  |
| Oklahoma                       | 0.00% | 0  |
| Oregon                         | 0.00% | 0  |
| Pennsylvania                   | 0.00% | 0  |
| Rhode Island                   | 0.00% | 0  |
| South Carolina                 | 0.00% | 0  |
| South Dakota                   | 0.00% | 0  |
| Tennessee                      | 0.00% | 0  |
| Texas                          | 0.00% | 0  |
| Utah                           | 0.00% | 0  |
| Vermont                        | 0.00% | 0  |
| Virginia                       | 0.00% | 0  |
| Washington                     | 0.00% | 0  |
| West Virginia                  | 0.00% | 0  |
| Wisconsin                      | 0.00% | 0  |
| Wyoming                        | 0.00% | 0  |
| TOTAL                          |       | 21 |

# Q7 What Zip code did the incident occur in?

Answered: 21 Skipped: 0

| #  | RESPONSES | DATE               |
|----|-----------|--------------------|
| 1  | 69022     | 7/4/2022 12:13 PM  |
| 2  | 68073     | 7/4/2022 7:50 AM   |
| 3  | 68780     | 7/3/2022 9:43 PM   |
| 4  | 68065     | 7/3/2022 8:18 PM   |
| 5  | 68333     | 7/3/2022 10:49 AM  |
| 6  | 68865     | 7/2/2022 2:54 PM   |
| 7  | 68631     | 7/1/2022 2:52 PM   |
| 8  | 68057     | 7/1/2022 8:29 AM   |
| 9  | 68365     | 6/29/2022 5:21 PM  |
| 10 | 68629     | 6/29/2022 11:41 AM |
| 11 | 69138     | 6/28/2022 11:20 AM |
| 12 | 68310     | 6/27/2022 8:45 PM  |
| 13 | 68508     | 6/27/2022 1:31 PM  |
| 14 | 68622     | 6/27/2022 1:05 PM  |
| 15 | 68405     | 6/27/2022 11:43 AM |
| 16 | 68424     | 6/27/2022 8:17 AM  |
| 17 | 68341     | 6/26/2022 10:48 PM |
| 18 | 68732     | 6/26/2022 3:51 PM  |
| 19 | 68801     | 6/25/2022 10:57 PM |
| 20 | 68781     | 6/25/2022 6:45 PM  |
| 21 | 68862     | 6/24/2022 4:11 PM  |
|    |           |                    |

# Q8 What School/ School district did this occur in?

Answered: 21 Skipped: 0

| #  | RESPONSES                        | DATE               |
|----|----------------------------------|--------------------|
| 1  | david city public schools        | 7/4/2022 12:13 PM  |
| 2  | Waverly School District 145      | 7/4/2022 7:50 AM   |
| 3  | Kimball Public Schools           | 7/3/2022 9:43 PM   |
| 4  | Friend Public Schools            | 7/3/2022 8:18 PM   |
| 5  | Sidney Public Schools            | 7/3/2022 10:49 AM  |
| 6  | Riverside Public Schools         | 7/2/2022 2:54 PM   |
| 7  | Davenport Public Schools         | 7/1/2022 2:52 PM   |
| 8  | Ashland-Greenwood Public Schools | 7/1/2022 8:29 AM   |
| 9  | Milford Public Schools           | 6/29/2022 5:21 PM  |
| 10 | Cody-Kilgore Public Schools      | 6/29/2022 11:41 AM |
| 11 | Southwest Public Schools         | 6/28/2022 11:20 AM |
| 12 | Minden Public Schools            | 6/27/2022 8:45 PM  |
| 13 | Amherst Public Schools           | 6/27/2022 1:31 PM  |
| 14 | Oakland Craig Public Schools     | 6/27/2022 1:05 PM  |
| 15 | adams central public schools     | 6/27/2022 11:43 AM |
| 16 | sargent public schools           | 6/27/2022 8:17 AM  |
| 17 | sutherland public schools        | 6/26/2022 10:48 PM |
| 18 | Chambers Public Schools          | 6/26/2022 3:51 PM  |
| 19 | David City Public Schools        | 6/25/2022 10:57 PM |
| 20 | Friend Public Schools            | 6/25/2022 6:45 PM  |
| 21 | Wayne Community Schools          | 6/24/2022 4:11 PM  |
|    |                                  |                    |