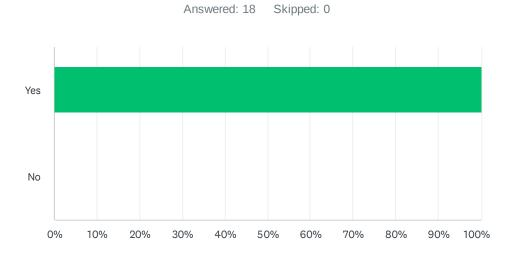
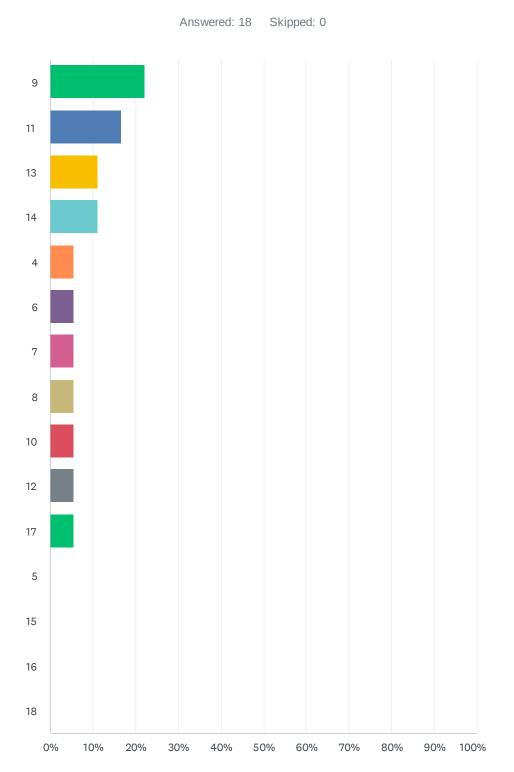
New Hampshire

Q1 Have your children been exposed to sexually explicit material in schools?

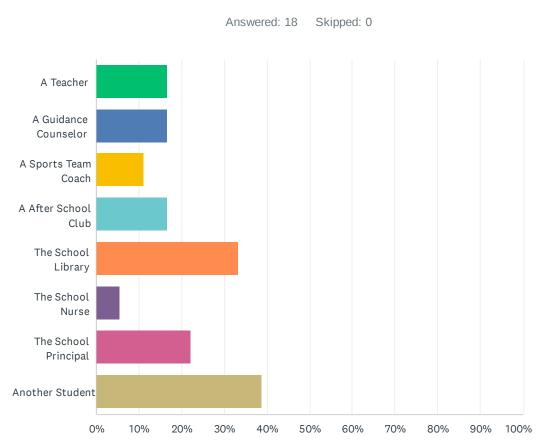


ANSWER CHOICES	RESPONSES	
Yes	100.00%	18
No	0.00%	0
TOTAL		18

Q2 How old was your child when they were exposed to sexually explicit material?

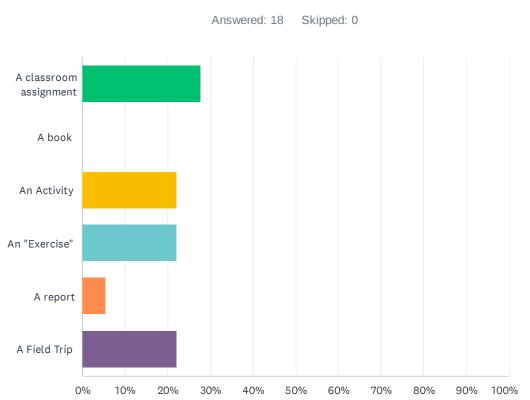


ANSWER CHOICES	RESPONSES	
9	22.22%	4
11	16.67%	3
13	11.11%	2
14	11.11%	2
4	5.56%	1
6	5.56%	1
7	5.56%	1
8	5.56%	1
10	5.56%	1
12	5.56%	1
17	5.56%	1
5	0.00%	0
15	0.00%	0
16	0.00%	0
18	0.00%	0
TOTAL		18



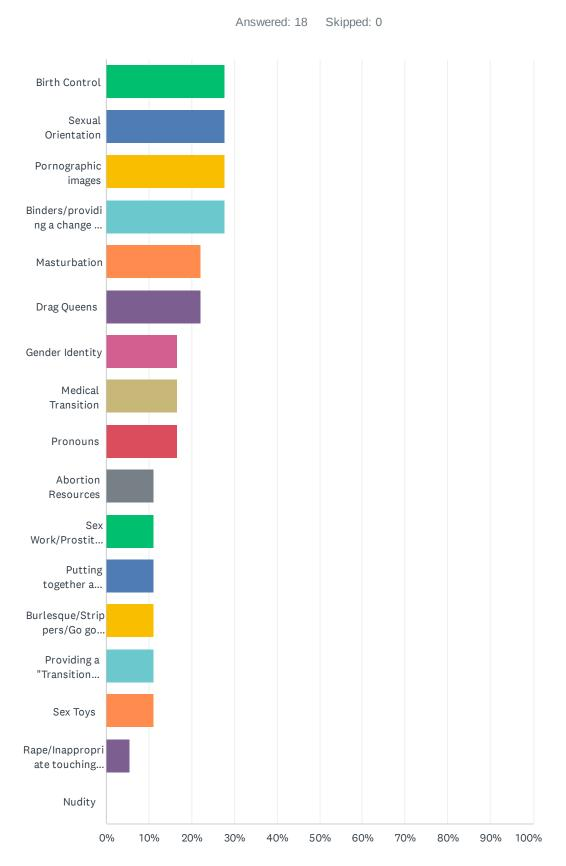
Q3 Who exposed the child to the sexually explicit materi
--

ANSWER CHOICES	RESPONSES	
A Teacher	16.67%	3
A Guidance Counselor	16.67%	3
A Sports Team Coach	11.11%	2
A After School Club	16.67%	3
The School Library	33.33%	6
The School Nurse	5.56%	1
The School Principal	22.22%	4
Another Student	38.89%	7
Total Respondents: 18		



ANSWER CHOICES	RESPONSES	
A classroom assignment	27.78%	5
A book	0.00%	0
An Activity	22.22%	4
An "Exercise"	22.22%	4
A report	5.56%	1
A Field Trip	22.22%	4
Total Respondents: 18		

Q4 What Type of Material was it?



Q5 What did the material cover?

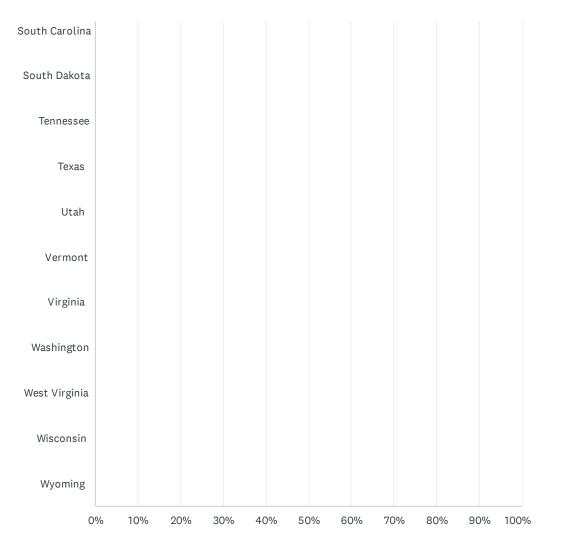
SurveyMonkey

ANSWER CHOICES	RESPONSES	
Birth Control	27.78%	5
Sexual Orientation	27.78%	5
Pornographic images	27.78%	5
Binders/providing a change of clothing for "gender expression"	27.78%	5
Masturbation	22.22%	4
Drag Queens	22.22%	4
Gender Identity	16.67%	3
Medical Transition	16.67%	3
Pronouns	16.67%	3
Abortion Resources	11.11%	2
Sex Work/Prostitution	11.11%	2
Putting together a "Gender Plan" for your child without your knowledge	11.11%	2
Burlesque/Strippers/Go go Dancers	11.11%	2
Providing a "Transition Closet"	11.11%	2
Sex Toys	11.11%	2
Rape/Inappropriate touching of your child	5.56%	1
Nudity	0.00%	0
Total Respondents: 18		



Q6 What State did this incident occur?

Maine Maryland Massachusetts Michigan Minnesota Mississippi Missouri Montana Nevada Nev Jersey New York North Carolina North Carolina Ohio Oklahoma Oklahoma	Louisiana				
Massachusetts Michigan Minnesota Mississippi Missouri Montana Nebraska Nevada New Jersey New Mexico New York North Carolina North Dakota Ohio Oklahoma	Maine				
MichiganMinnesotaMississippiMissouriMontanaNebraskaNevadaNew JerseyNew MexicoNew YorkNorth CarolinaNorth DakotaOhioOklahoma	Maryland				
Minnesota Mississippi Missouri Montana Nebraska Nevada Nevada New Jersey New Mexico New York North Carolina North Dakota Ohio Oklahoma	Massachusetts				
Mississippi Missouri Montana Nothana Nevada New Jersey New Mexico New York North Carolina North Dakota Ohio Oklahoma	Michigan				
Missouri Montana Nebraska Nevada New Jersey New Mexico New York North Carolina North Dakota Ohio Oklahoma	Minnesota				
Montana Nebraska Nevada New Jersey New Mexico New York North Carolina North Dakota Ohio Oklahoma	Mississippi				
Nebraska Nevada New Jersey New Mexico New York North Carolina Ohio Oklahoma	Missouri				
Nevada New Jersey New Mexico New York North Carolina Ohio Oklahoma	Montana				
New Jersey New Mexico New York North Carolina Ohio Ohio Oklahoma	Nebraska				
New Mexico New York North Carolina North Dakota Ohio Oklahoma	Nevada				
New York North Carolina North Dakota Ohio Oklahoma	New Jersey				
North Carolina North Dakota Ohio Oklahoma	New Mexico				
North Dakota Ohio Oklahoma	New York				
Ohio Oklahoma	North Carolina				
Oklahoma	North Dakota				
	Ohio				
Oregon	Oklahoma				
	Oregon				
Pennsylvania	Pennsylvania				
Rhode Island	Rhode Island				



ANSWER CHOICES	RESPONSES	
New Hampshire	100.00%	18
Alabama	0.00%	0
Alaska	0.00%	0
Arizona	0.00%	0
Arkansas	0.00%	0
California	0.00%	0
Colorado	0.00%	0
Connecticut	0.00%	0
Delaware	0.00%	0
Florida	0.00%	0
Georgia	0.00%	0
Hawaii	0.00%	0
Idaho	0.00%	0
Illinois	0.00%	0
Indiana	0.00%	0
Iowa	0.00%	0
Kansas	0.00%	0
Kentucky	0.00%	0
Louisiana	0.00%	0
Maine	0.00%	0
Maryland	0.00%	0
Massachusetts	0.00%	0
Michigan	0.00%	0
Minnesota	0.00%	0
Mississippi	0.00%	0
Missouri	0.00%	0
Montana	0.00%	0
Nebraska	0.00%	0
Nevada	0.00%	0
New Jersey	0.00%	0
New Mexico	0.00%	0
New York	0.00%	0

North Carolina North Dakota	0.00%	0
Ohio	0.00%	0
Oklahoma	0.00%	0
Oregon	0.00%	0
Pennsylvania	0.00%	0
Rhode Island	0.00%	0
South Carolina	0.00%	0
South Dakota	0.00%	0
Tennessee	0.00%	0
Texas	0.00%	0
Utah	0.00%	0
Vermont	0.00%	0
Virginia	0.00%	0
Washington	0.00%	0
West Virginia	0.00%	0
Wisconsin	0.00%	0
Wyoming	0.00%	0
TOTAL		18

Q7 What Zip code did the incident occur in?

Answered: 18 Skipped: 0

#	RESPONSES	DATE
1	03748	7/4/2022 9:07 AM
2	03609	7/2/2022 6:01 PM
3	03255	7/2/2022 3:44 PM
4	03745	7/1/2022 9:42 PM
5	03852	7/1/2022 6:00 PM
6	03836	7/1/2022 4:03 PM
7	03824	7/1/2022 2:08 PM
8	03466	7/1/2022 12:18 PM
9	03875	6/30/2022 1:39 PM
10	03279	6/30/2022 8:09 AM
11	03276	6/29/2022 8:09 PM
12	03268	6/29/2022 2:41 PM
13	03223	6/27/2022 5:59 PM
14	03801	6/26/2022 10:24 PM
15	03836	6/26/2022 5:59 PM
16	03873	6/26/2022 3:05 PM
17	03237	6/26/2022 11:17 AM
18	03033	6/25/2022 9:59 PM

Q8 What School/ School district did this occur in?

Answered: 18 Skipped: 0

#	RESPONSES	DATE
1	Berlin School District	7/4/2022 9:07 AM
2	Chesterfield School District	7/2/2022 6:01 PM
3	Pelham School District	7/2/2022 3:44 PM
4	Winnacunnet Cooperative School District	7/1/2022 9:42 PM
5	Rollinsford School District	7/1/2022 6:00 PM
6	Pemi-Baker Regional School District	7/1/2022 4:03 PM
7	Alton School District	7/1/2022 2:08 PM
8	Farmington School District	7/1/2022 12:18 PM
9	Candia School District	6/30/2022 1:39 PM
10	Laconia School District	6/30/2022 8:09 AM
11	Milton School District	6/29/2022 8:09 PM
12	Milford School District	6/29/2022 2:41 PM
13	Rumney School District	6/27/2022 5:59 PM
14	newfields school district	6/26/2022 10:24 PM
15	Hillsboro-Deering Cooperative School District	6/26/2022 5:59 PM
16	Barnstead School District	6/26/2022 3:05 PM
17	Manchester School District	6/26/2022 11:17 AM
18	Winchester School District	6/25/2022 9:59 PM