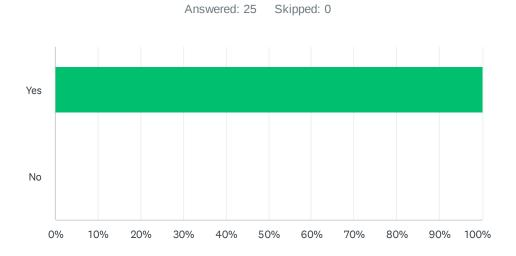
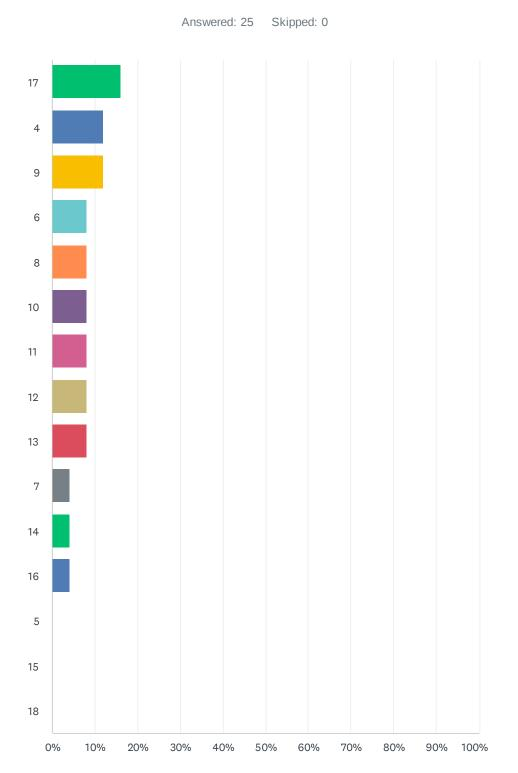
## Pennsylvania

# Q1 Have your children been exposed to sexually explicit material in schools?

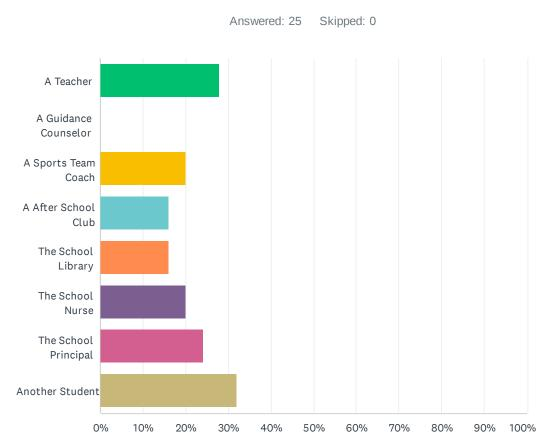


ANSWER CHOICES	RESPONSES	
Yes	100.00%	25
No	0.00%	0
TOTAL		25

# Q2 How old was your child when they were exposed to sexually explicit material?

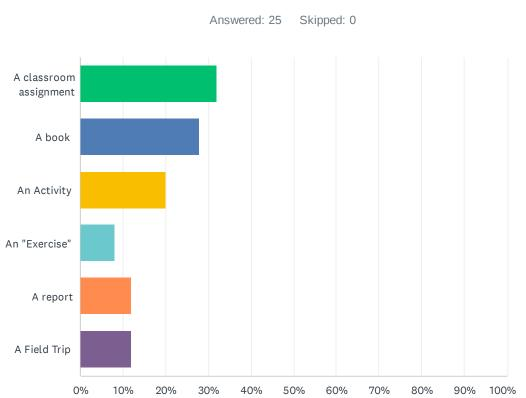


ANSWER CHOICES	RESPONSES	
17	16.00%	4
4	12.00%	3
9	12.00%	3
6	8.00%	2
8	8.00%	2
10	8.00%	2
11	8.00%	2
12	8.00%	2
13	8.00%	2
7	4.00%	1
14	4.00%	1
16	4.00%	1
5	0.00%	0
15	0.00%	0
18	0.00%	0
TOTAL		25



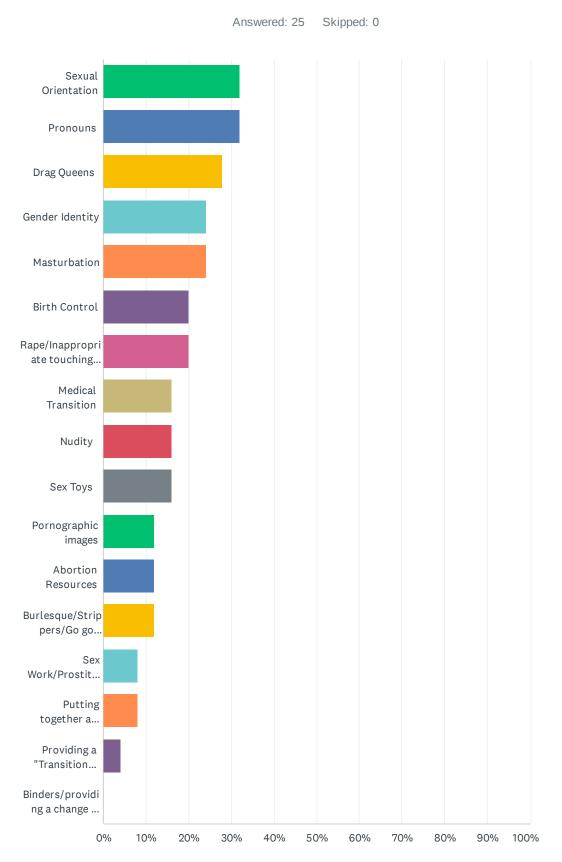
Q3 Who exposed the child to the	sexually explicit material?
---------------------------------	-----------------------------

ANSWER CHOICES	RESPONSES	
A Teacher	28.00%	7
A Guidance Counselor	0.00%	0
A Sports Team Coach	20.00%	5
A After School Club	16.00%	4
The School Library	16.00%	4
The School Nurse	20.00%	5
The School Principal	24.00%	6
Another Student	32.00%	8
Total Respondents: 25		



ANSWER CHOICES	RESPONSES	
A classroom assignment	32.00%	8
A book	28.00%	7
An Activity	20.00%	5
An "Exercise"	8.00%	2
A report	12.00%	3
A Field Trip	12.00%	3
Total Respondents: 25		

## Q4 What Type of Material was it?



Q5 What did the material cover?

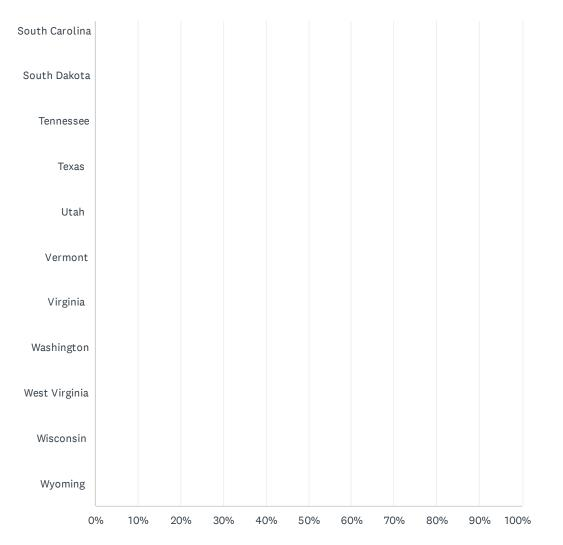
SurveyMonkey

ANSWER CHOICES	RESPONSES	
Sexual Orientation	32.00%	8
Pronouns	32.00%	8
Drag Queens	28.00%	7
Gender Identity	24.00%	6
Masturbation	24.00%	6
Birth Control	20.00%	5
Rape/Inappropriate touching of your child	20.00%	5
Medical Transition	16.00%	4
Nudity	16.00%	4
Sex Toys	16.00%	4
Pornographic images	12.00%	3
Abortion Resources	12.00%	3
Burlesque/Strippers/Go go Dancers	12.00%	3
Sex Work/Prostitution	8.00%	2
Putting together a "Gender Plan" for your child without your knowledge	8.00%	2
Providing a "Transition Closet"	4.00%	1
Binders/providing a change of clothing for "gender expression"	0.00%	0
Total Respondents: 25		



### Q6 What State did this incident occur?

Louisiana				
Maine				
Maryland				
Massachusetts				
Michigan				
Minnesota				
Mississippi				
Missouri				
Montana				
Nebraska				
Nevada				
New Hampshire				
New Jersey				
New Mexico				
New York				
North Carolina				
North Dakota Ohio				
Oklahoma				
Oregon				
Rhode Island				



pennsylvania100.00%25Alabama0.00%00Alaska0.00%00Aizona0.00%00Cairona0.00%00Cairona0.00%00Colorado0.00%00Corometicuta0.00%00Delavare0.00%00Florida0.00%00Hewaii0.00%00Italiona0.00%00Italiona0.00%00Kansa0.00%00Italiona0.00%00Italiona0.00%00Italiona0.00%00Kansa0.00%00Kansa0.00%00Kansa0.00%00Maine0.00%00Masachusetts0.00%00Minesota0.00%00Missispipi0.00%00Nessaka0.00%00Nevaka0.00%00Nevaka0.00%00Nevaka0.00%00Nevasa0.00%00Nevasa0.00%00Nevasa0.00%00Nevasa0.00%00Nevasa0.00%00Nevasa0.00%00Nevasa0.00%00Nevasa0.00%00Nevasa0.00%00Nevasa0.00%00Nevasa0.00%00Nevasa0.00%00 <trr>Nevasa0.00%</trr>	ANSWER CHOICES	RESPONSES	
Alaska     0.00%     0       Arizona     0.00%     0       Arkansas     0.00%     0       Colorado     0.00%     0       Colorado     0.00%     0       Connecticut     0.00%     0       Delaware     0.00%     0       Florida     0.00%     0       Havaii     0.00%     0       Idabo     0.00%     0       Idaba     0.00%     0       Kansas     0.00%     0       Kansab     0.00%     0       Maisea     0.00%     0       Massabusets     0.00%     0       Nebraska     0.00%     0	Pennsylvania	100.00%	25
Arizona     0.00%     0       Arizona     0.00%     0       California     0.00%     0       Colorado     0.00%     0       Connecticut     0.00%     0       Delaware     0.00%     0       Florida     0.00%     0       Georgia     0.00%     0       Havaii     0.00%     0       Idaho     0.00%     0       Idina     0.00%     0       Idina     0.00%     0       Idina     0.00%     0       Kanasa     0.00%     0       Kanasa     0.00%     0       Maigand     0.00%     0       Masashusets     0.00%     0       Minesota     0.00%     0       Missispipi     0.00%     0       Netraska     0.00% <td>Alabama</td> <td>0.00%</td> <td>0</td>	Alabama	0.00%	0
Arkansa     0.00%     0       California     0.00%     0       Colorado     0.00%     0       Connecticut     0.00%     0       Delaware     0.00%     0       Florida     0.00%     0       Georgia     0.00%     0       Havaii     0.00%     0       Itinois     0.00%     0       Itinois     0.00%     0       Kansas     0.00%     0       Kansas     0.00%     0       Maine     0.00%     0       Mariand     0.00%	Alaska	0.00%	0
Cailornia     0.00%     0       Colorado     0.00%     0       Connecticut     0.00%     0       Delaware     0.00%     0       Florida     0.00%     0       Georgia     0.00%     0       Hawaii     0.00%     0       Idinois     0.00%     0       Idinois     0.00%     0       Idinaa     0.00%     0       Kanaac     0.00%     0 <td>Arizona</td> <td>0.00%</td> <td>0</td>	Arizona	0.00%	0
Colorado     0.00%     0       Connectout     0.00%     0       Delaware     0.00%     0       Florida     0.00%     0       Georgia     0.00%     0       Hawaii     0.00%     0       Idaho     0.00%     0       Kentucky     0.00%     0       Maine     0.00%     0       Maine     0.00%     0       Minesota     0.00%     0       Minesota     0.00%     0       Mississipi     0.00%     0       Motana     0.00%     0       Nevada     0.00%     0 </td <td>Arkansas</td> <td>0.00%</td> <td>0</td>	Arkansas	0.00%	0
Connecticut     0.00%     0       Delaware     0.00%     0       Florida     0.00%     0       Georgia     0.00%     0       Havaii     0.00%     0       Idabo     0.00%     0       Idaho     0.00%     0       Infois     0.00%     0       Indana     0.00%     0       Iowa     0.00%     0       Kansas     0.00%     0       Kusasa     0.00%     0       Kansas     0.00%     0       Maine     0.00%     0       Maryland     0.00%     0       Minesota     0.00%     0       Missispi     0.00%     0       Missouri     0.00%     0       Montana     0.00%     0       Nevada     0.00%     0       Nevada     0.00%     0	California	0.00%	0
Delaware     0.00%     0       Fiorida     0.00%     0       Fiorida     0.00%     0       Ceorgia     0.00%     0       Havaii     0.00%     0       Idaho     0.00%     0       Idaho     0.00%     0       Idinois     0.00%     0       Indiana     0.00%     0       Iowa     0.00%     0       Kansas     0.00%     0       Maine     0.00%     0       Minesota     0.00%     0       Minesota     0.00%     0       Missouri     0.00%     0       Morana     0.00%     0       Nevada     0.00%     0       Nevadane     0.00%     0	Colorado	0.00%	0
Florida   0.00%   0     Georgia   0.00%   0     Havaii   0.00%   0     Idaho   0.00%   0     Idaho   0.00%   0     Idinois   0.00%   0     Indina   0.00%   0     Ivaa   0.00%   0     Kasas   0.00%   0     Mane   0.00%   0     Massachusetts   0.00%   0     Minesota   0.00%   0     Missisippi   0.00%   0     Missouri   0.00%   0     Netrana   0.00%   0     Nevada   0.00%   0     Nevada   0.00%   0     Netrana   0.00%   0     Netrana   0.00%   0     Netrana   0.00% <td>Connecticut</td> <td>0.00%</td> <td>0</td>	Connecticut	0.00%	0
Georgia     0.00%     0       Havaii     0.00%     0       Idabo     0.00%     0       Idinois     0.00%     0       Indiana     0.00%     0       Iowa     0.00%     0       Kansas     0.00%     0       Kutucky     0.00%     0       Maine     0.00%     0       Maryland     0.00%     0       Minesota     0.00%     0       Mississippi     0.00%     0       Neva	Delaware	0.00%	0
Havaii     0.00%     0       Idaho     0.00%     0       Itinois     0.00%     0       Indana     0.00%     0       Iowa     0.00%     0       Kansas     0.00%     0       Kentucky     0.00%     0       Louisiana     0.00%     0       Maine     0.00%     0       Massachusetts     0.00%     0       Minnesota     0.00%     0       Mississippi     0.00%     0       Mississippi     0.00%     0       Methage     0.00%     0       Missuri     0.00%     0       Methage     0.00%     0       Mutana     0.00%     0       Mutana     0.00%     0       Mutana     0.00%     0       Mutana     0.00%     0       Nevada     0.00%     0       Nevada     0.00%     0       Nevada     0.00%     0       Nev Hampshire     0.00%	Florida	0.00%	0
Idaho     0.0%     0       Idinois     0.0%     0       Indiana     0.0%     0       Iowa     0.0%     0       Kansas     0.0%     0       Kentucky     0.0%     0       Louisiana     0.0%     0       Mare     0.0%     0       Mayland     0.0%     0       Minesota     0.0%     0       Mississippi     0.0%     0       Mississippi     0.0%     0       Montana     0.0%     0       Nevada     0.0%     0       Nev Hampshire     0.0%     0	Georgia	0.00%	0
Itilinois   0.00%   0     Indiana   0.00%   0     Iowa   0.00%   0     Karisas   0.00%   0     Karisas   0.00%   0     Kentucky   0.00%   0     Louisiana   0.00%   0     Mare   0.00%   0     Maryland   0.00%   0     Michigan   0.00%   0     Missestus   0.00%   0     Mississippi   0.00%   0     Missestus   0.00%   0     Mustasta   0.00%   0     Montana   0.00%   0     New Hampshire   0.00%   0     New Hampshire   0.00%   0     New Jessey   0.00%   0	Hawaii	0.00%	0
Indiana     0.00%     0       Iowa     0.00%     0       Kansas     0.00%     0       Kentucky     0.00%     0       Louisiana     0.00%     0       Maine     0.00%     0       Maryland     0.00%     0       Minesota     0.00%     0       Mississippi     0.00%     0       Missouri     0.00%     0       Nontana     0.00%     0       Nevada     0.00%     0       Nevada     0.00%     0       Nev Jansesta     0.00%     0	Idaho	0.00%	0
Iowa     0.00%     0       Kansas     0.00%     0       Kentucky     0.00%     0       Louisiana     0.00%     0       Maine     0.00%     0       Maryland     0.00%     0       Massachusetts     0.00%     0       Minhesota     0.00%     0       Mississippi     0.00%     0       Mississippi     0.00%     0       Montana     0.00%     0       Nevada     0.00%     0       New Jampshire     0.00%     0	Illinois	0.00%	0
Kansas     0.00%     0       Kentucky     0.00%     0       Louisiana     0.00%     0       Maine     0.00%     0       Maryland     0.00%     0       Massachusetts     0.00%     0       Michigan     0.00%     0       Mississippi     0.00%     0       Missouri     0.00%     0       Nebraska     0.00%     0       Nevada     0.00%     0       New Hampshire     0.00%     0       New Jersey     0.00%     0	Indiana	0.00%	0
Kentucky     0.00%     0       Louisiana     0.00%     0       Maine     0.00%     0       Maryland     0.00%     0       Massachusetts     0.00%     0       Michigan     0.00%     0       Minnesota     0.00%     0       Mississippi     0.00%     0       Montana     0.00%     0       Nevada     0.00%     0       New Hampshire     0.00%     0       New Jersey     0.00%     0	Iowa	0.00%	0
Louisiana     0.00%     0       Maine     0.00%     0       Maryland     0.00%     0       Massachusetts     0.00%     0       Michigan     0.00%     0       Minnesota     0.00%     0       Mississippi     0.00%     0       Missouri     0.00%     0       Nebraska     0.00%     0       Nevada     0.00%     0       New Hampshire     0.00%     0       New Jersey     0.00%     0	Kansas	0.00%	0
Maine     0.00%     0       Maryland     0.00%     0       Massachusetts     0.00%     0       Michigan     0.00%     0       Minnesota     0.00%     0       Mississippi     0.00%     0       Missouri     0.00%     0       Nebraska     0.00%     0       Nevada     0.00%     0       New Jersey     0.00%     0	Kentucky	0.00%	0
Maryland     0.00%     0       Massachusetts     0.00%     0       Michigan     0.00%     0       Minnesota     0.00%     0       Mississippi     0.00%     0       Missouri     0.00%     0       Nebraska     0.00%     0       New Hampshire     0.00%     0       New Jersey     0.00%     0	Louisiana	0.00%	0
Marshall     0.00%     0       Massachusetts     0.00%     0       Michigan     0.00%     0       Minnesota     0.00%     0       Mississippi     0.00%     0       Missouri     0.00%     0       Nontana     0.00%     0       Nevada     0.00%     0       New Hampshire     0.00%     0       New Jersey     0.00%     0	Maine	0.00%	0
Michigan     0.00%     0       Minnesota     0.00%     0       Mississippi     0.00%     0       Missouri     0.00%     0       Nontana     0.00%     0       Nebraska     0.00%     0       Nevada     0.00%     0       New Hampshire     0.00%     0       New Jersey     0.00%     0	Maryland	0.00%	0
Minngan     0.00%     0       Mississippi     0.00%     0       Missouri     0.00%     0       Montana     0.00%     0       Nebraska     0.00%     0       Nevada     0.00%     0       New Hampshire     0.00%     0       New Jersey     0.00%     0	Massachusetts	0.00%	0
Mississippi     0.00%     0       Missouri     0.00%     0       Montana     0.00%     0       Nebraska     0.00%     0       Nevada     0.00%     0       New Hampshire     0.00%     0       New Jersey     0.00%     0	Michigan	0.00%	0
Missouri     0.00%     0       Montana     0.00%     0       Nebraska     0.00%     0       Nevada     0.00%     0       New Hampshire     0.00%     0       New Jersey     0.00%     0	Minnesota	0.00%	0
Montana     0.00%     0       Nebraska     0.00%     0       Nevada     0.00%     0       New Hampshire     0.00%     0       New Jersey     0.00%     0	Mississippi	0.00%	0
Nebraska     0.00%     0       Nevada     0.00%     0       New Hampshire     0.00%     0       New Jersey     0.00%     0	Missouri	0.00%	0
Nevada 0.00% 0   New Hampshire 0.00% 0   New Jersey 0.00% 0	Montana	0.00%	0
New Hampshire 0.00% 0   New Jersey 0.00% 0	Nebraska	0.00%	0
New Jersey 0.00% 0	Nevada	0.00%	0
	New Hampshire	0.00%	0
New Mexico 0.00% 0	New Jersey	0.00%	0
	New Mexico	0.00%	0

New York North Carolina	0.00%	0
North Dakota	0.00%	0
Ohio	0.00%	0
Oklahoma	0.00%	0
Oregon	0.00%	0
Rhode Island	0.00%	0
South Carolina	0.00%	0
South Dakota	0.00%	0
Tennessee	0.00%	0
Texas	0.00%	0
Utah	0.00%	0
Vermont	0.00%	0
Virginia	0.00%	0
Washington	0.00%	0
West Virginia	0.00%	0
Wisconsin	0.00%	0
Wyoming	0.00%	0
TOTAL		25

## Q7 What Zip code did the incident occur in?

Answered: 24 Skipped: 1

#	RESPONSES	DATE
1	16420	7/3/2022 10:26 PM
2	17113	7/3/2022 8:58 PM
3	19126	7/2/2022 4:17 PM
4	19607	7/2/2022 4:05 PM
5	19006	7/2/2022 9:58 AM
6	19608	7/1/2022 5:48 PM
7	15055	6/29/2022 6:24 PM
8	18505	6/29/2022 1:37 PM
9	17968	6/29/2022 9:04 AM
10	19348	6/28/2022 4:26 PM
11	19129	6/28/2022 7:51 AM
12	18054	6/28/2022 7:11 AM
13	17872	6/27/2022 6:56 PM
14	18951	6/27/2022 6:45 PM
15	18059	6/27/2022 2:22 PM
16	18823	6/27/2022 10:22 AM
17	17512	6/27/2022 9:59 AM
18	15928	6/26/2022 9:38 PM
19	15456	6/26/2022 8:37 PM
20	18466	6/26/2022 12:15 PM
21	15688	6/25/2022 5:21 PM
22	15104	6/25/2022 7:07 AM
23	19144	6/21/2022 8:25 PM
24	19104	6/21/2022 5:19 PM

## Q8 What School/ School district did this occur in?

Answered: 25 Skipped: 0

#	RESPONSES	DATE
1	Central Fulton School District	7/3/2022 10:26 PM
2	Greater Nanticoke Area School District	7/3/2022 8:58 PM
3	Greencastle-Antrim School District	7/2/2022 4:17 PM
4	Beaver Area School District	7/2/2022 4:05 PM
5	Oswayo Valley School District	7/2/2022 9:58 AM
6	lower merion school district	7/1/2022 5:48 PM
7	Smethport Area School District	6/29/2022 6:24 PM
8	Sharpsville Area School District	6/29/2022 1:37 PM
9	Montrose Area School District	6/29/2022 9:04 AM
10	Clairton City School District	6/28/2022 4:26 PM
11	Weatherly Area School District	6/28/2022 7:51 AM
12	Southmoreland School District	6/28/2022 7:11 AM
13	Claysburg-Kimmel School District	6/27/2022 6:56 PM
14	Wallingford-Swarthmore School District	6/27/2022 6:45 PM
15	Fairview School District	6/27/2022 2:22 PM
16	Penn Hills School District	6/27/2022 10:22 AM
17	Red Lion Area School District	6/27/2022 9:59 AM
18	Blue Mountain School District	6/26/2022 9:38 PM
19	Great Valley School District	6/26/2022 8:37 PM
20	Springfield Township School District	6/26/2022 12:15 PM
21	St. Marys Area School District	6/25/2022 5:21 PM
22	Penn-Delco School District	6/25/2022 7:07 AM
23	Philadelphia	6/21/2022 8:25 PM
24	Philadelphia	6/21/2022 5:19 PM
25	Independent school	6/21/2022 11:29 AM