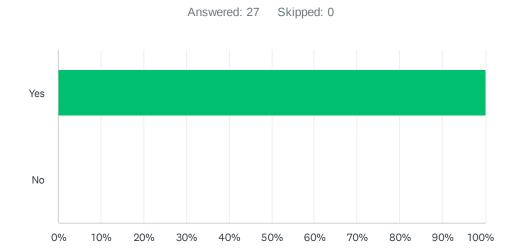
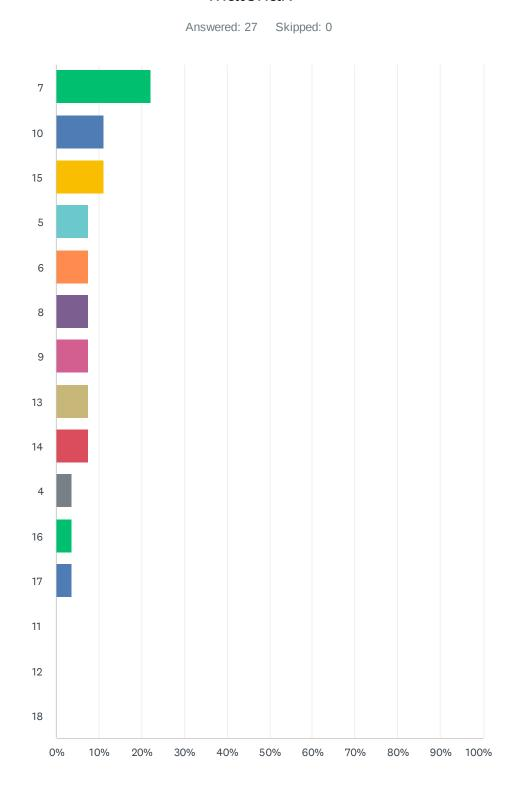
South Dakota

Q1 Have your children been exposed to sexually explicit material in schools?



ANSWER CHOICES	RESPONSES	
Yes	100.00%	27
No	0.00%	0
TOTAL		27

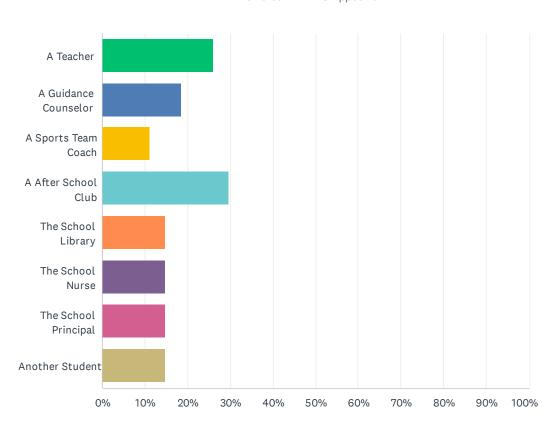
Q2 How old was your child when they were exposed to sexually explicit material?



ANSWER CHOICES	RESPONSES	
7	22.22%	6
10	11.11%	3
15	11.11%	3
5	7.41%	2
6	7.41%	2
8	7.41%	2
9	7.41%	2
13	7.41%	2
14	7.41%	2
4	3.70%	1
16	3.70%	1
17	3.70%	1
11	0.00%	0
12	0.00%	0
18	0.00%	0
TOTAL		27

Q3 Who exposed the child to the sexually explicit material?

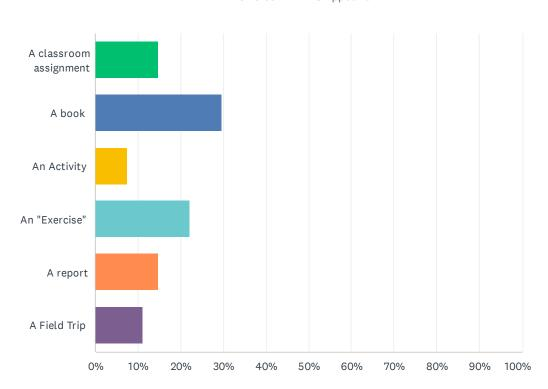
Answered: 27 Skipped: 0



ANSWER CHOICES	RESPONSES	
A Teacher	25.93%	7
A Guidance Counselor	18.52%	5
A Sports Team Coach	11.11%	3
A After School Club	29.63%	8
The School Library	14.81%	4
The School Nurse	14.81%	4
The School Principal	14.81%	4
Another Student	14.81%	4
Total Respondents: 27		

Q4 What Type of Material was it?

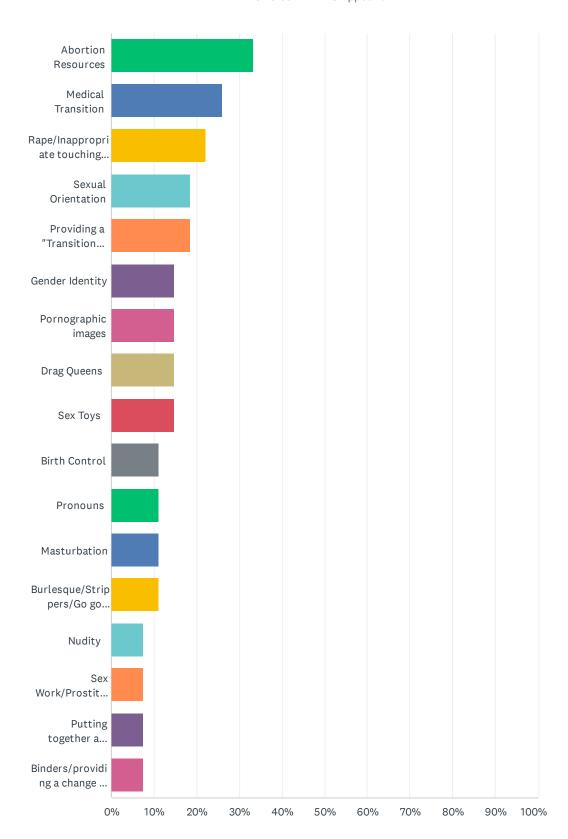
Answered: 27 Skipped: 0



ANSWER CHOICES	RESPONSES	
A classroom assignment	14.81%	4
A book	29.63%	8
An Activity	7.41%	2
An "Exercise"	22.22%	6
A report	14.81%	4
A Field Trip	11.11%	3
Total Respondents: 27		

Q5 What did the material cover?

Answered: 27 Skipped: 0



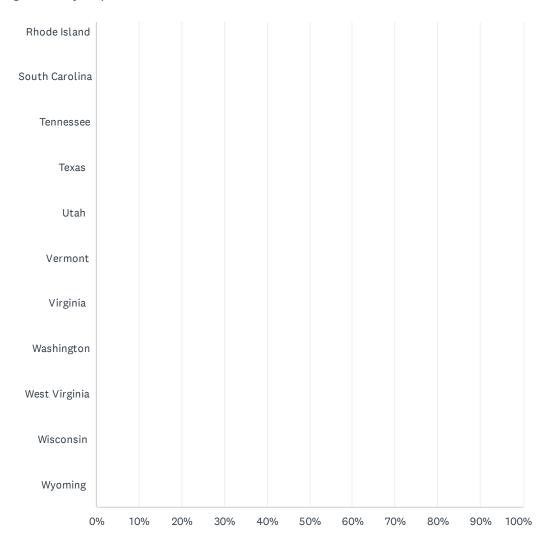
ANSWER CHOICES	RESPONSES	
Abortion Resources	33.33%	9
Medical Transition	25.93%	7
Rape/Inappropriate touching of your child	22.22%	6
Sexual Orientation	18.52%	5
Providing a "Transition Closet"	18.52%	5
Gender Identity	14.81%	4
Pornographic images	14.81%	4
Drag Queens	14.81%	4
Sex Toys	14.81%	4
Birth Control	11.11%	3
Pronouns	11.11%	3
Masturbation	11.11%	3
Burlesque/Strippers/Go go Dancers	11.11%	3
Nudity	7.41%	2
Sex Work/Prostitution	7.41%	2
Putting together a "Gender Plan" for your child without your knowledge	7.41%	2
Binders/providing a change of clothing for "gender expression"	7.41%	2
Total Respondents: 27		

Q6 What State did this incident occur?

Answered: 27 Skipped: 0



Louisiana					
Maine					
Maryland					
Massachusetts					
Michigan					
Minnesota					
Mississippi					
Missouri					
Montana					
Nebraska					
Nevada					
New Hampshire					
New Jersey					
New Mexico					
New York					
North Carolina					
North Dakota					
Ohio					
Oklahoma					
Oregon					
Pennsylvania					



South Dakota 100.00% 27 Alabama 0.00% 0.0 Alaska 0.00% 0.0 Arizona 0.00% 0.0 Arkansas 0.00% 0.0 Colorado 0.00% 0.0 Colorado 0.00% 0.0 Connecticut 0.00% 0.0 Delaware 0.00% 0.0 Florida 0.00% 0.0 Georgia 0.00% 0.0 Hewaii 0.00% 0.0 Idaho 0.00% 0.0 Idinois 0.00% 0.0 Idaho 0.00% 0.0 Idaho 0.00% 0.0 Idaho 0.00% 0.0 Kansas 0.00% 0.0 Kentucky 0.00% 0.0 Kentucky 0.00% 0.0 Maine 0.00% 0.0 Maine 0.00% 0.0 Maine 0.00% 0.0	ANSWER CHOICES	RESPONSES	
Alaska 0.00% 0 Arizona 0.00% 0 Arkansas 0.00% 0 Colorado 0.00% 0 Connecticut 0.00% 0 Delaware 0.00% 0 Florida 0.00% 0 Georgia 0.00% 0 Hawaii 0.00% 0 Idaho 0.00% 0 Ilinias 0.00% 0 Indiana 0.00% 0 Kentucky 0.00% 0 Kentucky 0.00% 0 Louisiana 0.00% 0 Maine 0.00% 0 Maine 0.00% 0 Maine 0.00% 0 Michigan 0.00% 0 Missashissits 0.00% 0 Missasissippi 0.00% 0 Missasissippi 0.00% 0 Montana 0.00% 0 Mortana	South Dakota	100.00%	27
Arizona 0.00% 0.00	Alabama	0.00%	0
Arkansas 0.00% 0.0	Alaska	0.00%	0
California 0.00% 0 Colorado 0.00% 0 Connecticut 0.00% 0 Delaware 0.00% 0 Florida 0.00% 0 Georgia 0.00% 0 Hawaii 0.00% 0 Idaho 0.00% 0 Illinois 0.00% 0 Indiana 0.00% 0 Iowa 0.00% 0 Kansas 0.00% 0 Kentucky 0.00% 0 Louisiana 0.00% 0 Maine 0.00% 0 Massachusetts 0.00% 0 Michigan 0.00% 0 Minnesota 0.00% 0 Minssissippi 0.00% 0 Montana 0.00% 0 Montana 0.00% 0 Nevada 0.00% 0 Nevada 0.00% 0 Nev Hampshire <t< td=""><td>Arizona</td><td>0.00%</td><td>0</td></t<>	Arizona	0.00%	0
Colorado 0.00% 0 Connecticut 0.00% 0 Delaware 0.00% 0 Florida 0.00% 0 Georgia 0.00% 0 Hawaii 0.00% 0 Idaho 0.00% 0 Illinois 0.00% 0 Indiana 0.00% 0 Kensas 0.00% 0 Kentucky 0.00% 0 Louisiana 0.00% 0 Maine 0.00% 0 Maryland 0.00% 0 Massachusetts 0.00% 0 Minesota 0.00% 0 Minesota 0.00% 0 Mississippi 0.00% 0 Montana 0.00% 0 Montana 0.00% 0 Nevada 0.00% 0 New Hampshire 0.00% 0 New Jersey 0.00% 0	Arkansas	0.00%	0
Connecticut 0.00% 0 Delaware 0.00% 0 Florida 0.00% 0 Georgia 0.00% 0 Hawaii 0.00% 0 Idaho 0.00% 0 Ilmois 0.00% 0 Indiana 0.00% 0 Kansas 0.00% 0 Kentucky 0.00% 0 Louisiana 0.00% 0 Maine 0.00% 0 Massachusetts 0.00% 0 Michigan 0.00% 0 Mississippi 0.00% 0 Missouri 0.00% 0 Montana 0.00% 0 Montana 0.00% 0 Nevada 0.00% 0 Nevada 0.00% 0 New Hampshire 0.00% 0 New Jersey 0.00% 0	California	0.00%	0
Delaware 0.00% 0 Florida 0.00% 0 Georgia 0.00% 0 Hawaii 0.00% 0 Idaho 0.00% 0 Illinois 0.00% 0 Indiana 0.00% 0 Kansas 0.00% 0 Kentucky 0.00% 0 Louisiana 0.00% 0 Maine 0.00% 0 Massachusetts 0.00% 0 Michigan 0.00% 0 Minnesota 0.00% 0 Missouri 0.00% 0 Montana 0.00% 0 Montana 0.00% 0 Nevada 0.00% 0 Nevada 0.00% 0 New Hampshire 0.00% 0 New Jersey 0.00% 0	Colorado	0.00%	0
Florida 0.00% 0 Georgia 0.00% 0 Hawaii 0.00% 0 Idaho 0.00% 0 Illinois 0.00% 0 Indiana 0.00% 0 Iowa 0.00% 0 Kansas 0.00% 0 Kentucky 0.00% 0 Louisiana 0.00% 0 Maine 0.00% 0 Massachusetts 0.00% 0 Michigan 0.00% 0 Minnesota 0.00% 0 Mississippi 0.00% 0 Montana 0.00% 0 Nebraska 0.00% 0 Nevada 0.00% 0 New Hampshire 0.00% 0 New Jersey 0.00% 0	Connecticut	0.00%	0
Georgia 0.00% 0 Hawaii 0.00% 0 Idaho 0.00% 0 Illinois 0.00% 0 Indiana 0.00% 0 Iowa 0.00% 0 Kansas 0.00% 0 Kentucky 0.00% 0 Louisiana 0.00% 0 Maine 0.00% 0 Maryland 0.00% 0 Massachusetts 0.00% 0 Michigan 0.00% 0 Missouri 0.00% 0 Missouri 0.00% 0 Montana 0.00% 0 Nevada 0.00% 0 New Hampshire 0.00% 0 New Hampshire 0.00% 0	Delaware	0.00%	0
Hawaii 0.00%	Florida	0.00%	0
Idaho 0.00% 0 Illinois 0.00% 0 Iowa 0.00% 0 Kansas 0.00% 0 Kentucky 0.00% 0 Louisiana 0.00% 0 Maine 0.00% 0 Massachusetts 0.00% 0 Michigan 0.00% 0 Mississippi 0.00% 0 Mississippi 0.00% 0 Montana 0.00% 0 Nebraska 0.00% 0 Nevada 0.00% 0 New Hampshire 0.00% 0 New Jersey 0.00% 0	Georgia	0.00%	0
Illinois 0.00% 0 Indiana 0.00% 0 Iowa 0.00% 0 Kansas 0.00% 0 Kentucky 0.00% 0 Louisiana 0.00% 0 Maine 0.00% 0 Maryland 0.00% 0 Massachusetts 0.00% 0 Michigan 0.00% 0 Minnesota 0.00% 0 Mississippi 0.00% 0 Montana 0.00% 0 Nebraska 0.00% 0 Nevada 0.00% 0 New Hampshire 0.00% 0 New Jersey 0.00% 0	Hawaii	0.00%	0
Indiana 0.00% 0 Iowa 0.00% 0 Kansas 0.00% 0 Kentucky 0.00% 0 Louisiana 0.00% 0 Maine 0.00% 0 Maryland 0.00% 0 Massachusetts 0.00% 0 Michigan 0.00% 0 Minnesota 0.00% 0 Missouri 0.00% 0 Montana 0.00% 0 Nebraska 0.00% 0 Nevada 0.00% 0 New Hampshire 0.00% 0 New Jersey 0.00% 0	Idaho	0.00%	0
Iowa 0.00% 0 Kansas 0.00% 0 Kentucky 0.00% 0 Louisiana 0.00% 0 Maine 0.00% 0 Maryland 0.00% 0 Massachusetts 0.00% 0 Michigan 0.00% 0 Minnesota 0.00% 0 Mississippi 0.00% 0 Montana 0.00% 0 Nebraska 0.00% 0 Nevada 0.00% 0 New Hampshire 0.00% 0 New Jersey 0.00% 0	Illinois	0.00%	0
Kansas 0.00% 0 Kentucky 0.00% 0 Louisiana 0.00% 0 Maine 0.00% 0 Maryland 0.00% 0 Massachusetts 0.00% 0 Michigan 0.00% 0 Minnesota 0.00% 0 Mississippi 0.00% 0 Montana 0.00% 0 Nebraska 0.00% 0 Nevada 0.00% 0 New Hampshire 0.00% 0 New Jersey 0.00% 0	Indiana	0.00%	0
Kentucky 0.00% 0 Louisiana 0.00% 0 Maine 0.00% 0 Maryland 0.00% 0 Massachusetts 0.00% 0 Michigan 0.00% 0 Minnesota 0.00% 0 Mississisppi 0.00% 0 Montana 0.00% 0 Nebraska 0.00% 0 Nevada 0.00% 0 New Hampshire 0.00% 0 New Jersey 0.00% 0	Iowa	0.00%	0
Louisiana 0.00% 0 Maine 0.00% 0 Maryland 0.00% 0 Massachusetts 0.00% 0 Michigan 0.00% 0 Minnesota 0.00% 0 Mississispii 0.00% 0 Montana 0.00% 0 Nebraska 0.00% 0 Nevada 0.00% 0 New Hampshire 0.00% 0 New Jersey 0.00% 0	Kansas	0.00%	0
Maine 0.00% 0 Maryland 0.00% 0 Massachusetts 0.00% 0 Michigan 0.00% 0 Minnesota 0.00% 0 Mississippi 0.00% 0 Montana 0.00% 0 Nebraska 0.00% 0 Nevada 0.00% 0 New Hampshire 0.00% 0 New Jersey 0.00% 0	Kentucky	0.00%	0
Maryland 0.00% 0 Massachusetts 0.00% 0 Michigan 0.00% 0 Minnesota 0.00% 0 Mississippi 0.00% 0 Montana 0.00% 0 Nebraska 0.00% 0 Nevada 0.00% 0 New Hampshire 0.00% 0 New Jersey 0.00% 0	Louisiana	0.00%	0
Massachusetts 0.00% 0 Michigan 0.00% 0 Minnesota 0.00% 0 Mississippi 0.00% 0 Montana 0.00% 0 Nebraska 0.00% 0 Nevada 0.00% 0 New Hampshire 0.00% 0 New Jersey 0.00% 0	Maine	0.00%	0
Michigan 0.00% 0 Minnesota 0.00% 0 Mississippi 0.00% 0 Missouri 0.00% 0 Montana 0.00% 0 Nebraska 0.00% 0 Nevada 0.00% 0 New Hampshire 0.00% 0 New Jersey 0.00% 0	Maryland	0.00%	0
Minnesota 0.00% 0 Mississippi 0.00% 0 Missouri 0.00% 0 Montana 0.00% 0 Nebraska 0.00% 0 Nevada 0.00% 0 New Hampshire 0.00% 0 New Jersey 0.00% 0	Massachusetts	0.00%	0
Mississippi 0.00% 0 Missouri 0.00% 0 Montana 0.00% 0 Nebraska 0.00% 0 Nevada 0.00% 0 New Hampshire 0.00% 0 New Jersey 0.00% 0	Michigan	0.00%	0
Missouri 0.00% 0 Montana 0.00% 0 Nebraska 0.00% 0 Nevada 0.00% 0 New Hampshire 0.00% 0 New Jersey 0.00% 0	Minnesota	0.00%	0
Montana 0.00% 0 Nebraska 0.00% 0 Nevada 0.00% 0 New Hampshire 0.00% 0 New Jersey 0.00% 0	Mississippi	0.00%	0
Nebraska 0.00% 0 Nevada 0.00% 0 New Hampshire 0.00% 0 New Jersey 0.00% 0	Missouri	0.00%	0
Nevada 0.00% 0 New Hampshire 0.00% 0 New Jersey 0.00% 0	Montana	0.00%	0
New Hampshire 0.00% 0 New Jersey 0.00% 0	Nebraska	0.00%	0
New Jersey 0.00% 0	Nevada	0.00%	0
New delacy	New Hampshire	0.00%	0
New Mexico 0.00% 0	New Jersey	0.00%	0
	New Mexico	0.00%	0

New York North Carolina	0.00%	0
North Dakota	0.00%	0
Ohio	0.00%	0
Oklahoma	0.00%	0
Oregon	0.00%	0
Pennsylvania	0.00%	0
Rhode Island	0.00%	0
South Carolina	0.00%	0
Tennessee	0.00%	0
Texas	0.00%	0
Utah	0.00%	0
Vermont	0.00%	0
Virginia	0.00%	0
Washington	0.00%	0
West Virginia	0.00%	0
Wisconsin	0.00%	0
Wyoming	0.00%	0
TOTAL		27

Q7 What Zip code did the incident occur in?

Answered: 27 Skipped: 0

#	RESPONSES	DATE
1	57779	7/4/2022 3:30 PM
2	57022	7/4/2022 8:24 AM
3	57077	7/3/2022 9:24 PM
4	57770	7/3/2022 8:37 PM
5	99999	7/3/2022 9:56 AM
6	57632	7/3/2022 9:56 AM
7	57551	7/2/2022 9:24 AM
8	57020	7/1/2022 5:09 PM
9	57062	7/1/2022 10:51 AM
10	57350	7/1/2022 8:34 AM
11	57059	6/30/2022 10:41 AM
12	57242	6/30/2022 10:41 AM
13	57004	6/30/2022 10:33 AM
14	57430	6/30/2022 7:48 AM
15	57105	6/30/2022 7:32 AM
16	57424	6/30/2022 7:19 AM
17	57548	6/29/2022 10:39 PM
18	57717	6/29/2022 10:15 PM
19	57040	6/28/2022 11:53 AM
20	57339	6/28/2022 10:56 AM
21	57719	6/28/2022 8:20 AM
22	57066	6/27/2022 8:53 PM
23	57533	6/27/2022 2:56 PM
24	57555	6/26/2022 6:21 PM
25	57239	6/26/2022 11:35 AM
26	57424	6/26/2022 11:13 AM
27	57274	6/26/2022 10:23 AM

Q8 What School/ School district did this occur in?

Answered: 27 Skipped: 0

#	RESPONSES	DATE
1	Leola School District	7/4/2022 3:30 PM
2	Wilmot School District	7/4/2022 8:24 AM
3	Alcester-Hudson School District	7/3/2022 9:24 PM
4	South Central School District	7/3/2022 8:37 PM
5	West Central School District	7/3/2022 9:56 AM
6	Milbank School District	7/3/2022 9:56 AM
7	Loneman School Corporation	7/2/2022 9:24 AM
8	Tripp-Delmont School District	7/1/2022 5:09 PM
9	Colman-Egan School District	7/1/2022 10:51 AM
10	Waubay School District	7/1/2022 8:34 AM
11	Timber Lake School District	6/30/2022 10:41 AM
12	McCook Central School District	6/30/2022 10:41 AM
13	Tiospaye Topa School System	6/30/2022 10:33 AM
14	Porcupine Day School District	6/30/2022 7:48 AM
15	Brookings School District	6/30/2022 7:32 AM
16	Mitchell School District	6/30/2022 7:19 AM
17	Gettysburg School District	6/29/2022 10:39 PM
18	Canton School District	6/29/2022 10:15 PM
19	Northwestern Area School District	6/28/2022 11:53 AM
20	Crazy Horse School District	6/28/2022 10:56 AM
21	Estelline School District	6/28/2022 8:20 AM
22	Sanborn Central School District	6/27/2022 8:53 PM
23	Tiospa Zina Tribal School District	6/27/2022 2:56 PM
24	Douglas School District	6/26/2022 6:21 PM
25	McIntosh School District	6/26/2022 11:35 AM
26	Rapid City Area School District	6/26/2022 11:13 AM
27	Edmunds Central School District	6/26/2022 10:23 AM